

WENZHOU TOPNOTCH MACHINE CO.,LTD.

Add:Heyi Industrial Zone, Oubei Town,Yongjia,Wenzhou,Zhejiang,China 325105 Tel:+86-577-67318591 Fax:+86-577-67328591 Mobile:+86-18906638592 E-mail:market@tanamachine.com

Website:www.tanamachine.com









TANA





WENZHOU TOPNOTCH MACHINE CO.,LTD.



TANA VALVE

Technology first, Quality is life



Technological process 工艺流程



Corporation Culture 企业文化

公司宗旨:居高不傲、努力创造、突破科技、精诚团结

质量目标:质量第一、效率第一

管理理念:以标准为基础,以规范为目标

经营理念:客户的要求,就是我们的追求,诚信服务,塑造品质

发展方针:科技与人才并重,质量与服务同行

发展目标:创新无限制,不断开发新产品,持续发展新道路,开拓阀门新业绩,铸"泰纳"永久品牌

市场服务:市场是企业生存的土壤,是品牌竞争的阵地。营销不再是一般简单的销售,而是努力成为企业与客户之间交流融合

的纽带。

Corporation purpose: Senior but not arrogant, try hard to create, bread through science, unity in good faith

Quality purpose: Quality first, efficiency first,

Management concept: Base on criterion, aiming at standardizing

Sales concept: We pursue what clients require, supplying sincere service and mold good quality

Development policy: Concentrate both on science and person, quality compared with service

Development purpose: Creation is not limited, exploit new products continuously, sustained to develop new road, open up new valve achievement, mold "TANA" permanent brand

Market service: Market is the soil to culture a corporation and a place of brand to contest.

Salesmanship means not just to sale something only, but a bridge between corporation and customer to communicate



Brief Introduction

Wenzhou Topnotch Machine Co.,Ltd., brand name TANA .established in the year 2003, located at China famous pump&valve TownOubei,Wenzhou. We're specialized in producing and marketing all kinds of industrial valves, pump & actuators. Our corporate Vision is to be a pipeline control specialist by supply products and help our valued customer solve their problems with excellent sales & after-sales service, and also reasonable price.

Over the years, we already have expanded our operations with team of well experienced design, manufacturing and marketing engineers. We have 100-150 employees, around 50 sets advantaged producing equipments, which ensure our production ability. Our products have been widely application in the gas, oil, refining, chemical, marine, power generation and pipeline transmission industries. And 80% of products are supplied to SoutheastAsia, the Middle East, North America, Europe and Africa, more than 30 oversea countries' we have accumulated good reputation from our clients.

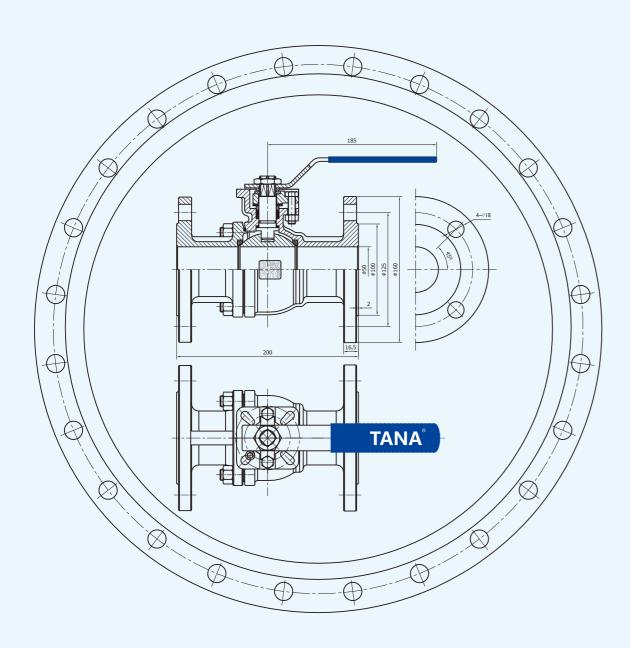
Quality is at the heart of everything we do, through product development to manufacturing, supply and sale. We make products strictly according to International standards & clients' requirements, and have established quality control system to ensure us offer the high quality products.

"Keep the promise and offer the top-class products & service" is our principle, we believe that we can establish and maintain long term win-win cooperation through our mutual effort by reasonable price, good quality product and best service.

Welcome to contact us, thank you!







TANA VALVE...
TANA PRODUCTS...

目 录 Contents

两片式全通径高平台法兰球阀 Full Port Two-piece Direct Mounting Pad Ball Valve Flange End	02-08
一片式薄型高平台法兰球阀 Full Port One-piece Direct Mounting Pad Ball Valve Flange End	09-10
三片式高平台法兰球阀 Full Port Three-piece Mounting Pad Ball Valve Flange End	11-13
螺纹阀门系列 Thread Valve Series	15-16
三片式法兰球阀 Full Port Three-piece Ball Valve Flange End ·	14
一片式六角球阀 Reduceport 1pc-henhon Ball Valve Thread End	17
一片式带锁球阀 1PC Lock Type Ball Valve Thread End	18
二片式内螺纹球阀 2PC Ball Valve Thread End	19-20
二片式2000WOG球阀 2PC 2000WOG Type Ball Valve Thread End	21
二片式内外螺纹球阀 2PC Ball Valve Thread End (Female-male)	22
二片式高平台内螺纹球阀 2PC Ball Valve Mouning Pad Thread End	23
三片式高平台内螺纹球阀 3PC Ball Valve Mouning Pad Thread End · · · · · · · · · · · · · · · · · · ·	24
高平台及气动电动阀门系列 Mouning Pad Series And Pneumatic And Economic Valve Series ·	25-26
三片式内螺纹球阀 3PC Ball Valve Thred End&butt Weld End	27-28
三片式快装球阀 3PC Clamped-package Ball Valve Flange End	29
三片式带接管焊接球阀 3PC WELDED BALL VALVE WITH CONNECTION PIPE	30
三片式加长对焊球阀 3PC Ball Vele Long Butt Weld	31
三片式卫生级短对焊球阀 3PC Ball Valve Short Weld End	32
三通内螺纹球阀 THREE WAY BALL VALVE THREAD END	33
三通高平台内螺纹球阀 Three Way High Platform Inner Thread Ball Valve	34
内螺纹闸阀 Thread Gate Valve	35
内螺纹截止阀 Thread Globe Valve	36
Y型内螺纹过滤器 Y Type Strainer Th read End	37
Y型软密封内螺纹止回阀 Y Type Soft Sealing Check Valve Thread End	38
内螺纹旋启式止回阀 Thread Swing Check Valve	39
内螺纹立式止回阀 Spring Check Valve Thread End	40
国标内螺纹截止阀 GB Globe Valve Thread End	41
国标内螺纹止回阀 GB Check Valve Thread End	42
快速接头系列 Quick Connector Series	43
丝扣管件系列 Threaded Pipe Fittings Series	44
卫生级管件系列 Sanitary Pipe Fittings Series	45
卫生级阀门系列 Sanitary Valve Series	46

两片式全通径高平台法兰球阀

FULL PORT TWO-PIECE DIRECT MOUNTING PAD BALL VALVE FLANGE END



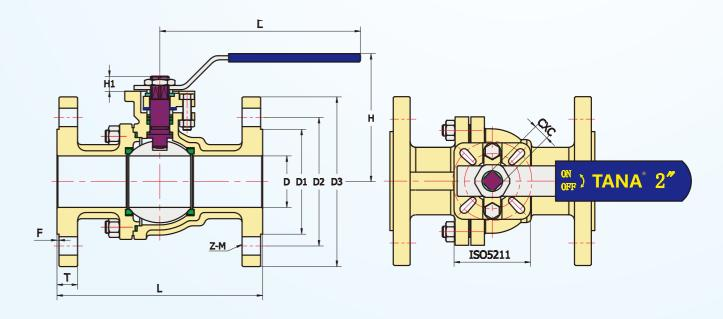
D-2FD GB-PN16/40(国标法兰)

- 防爆阀杆/全通径BLOW-OUT PROOF STEM/FULL PORT
- 适用温度范围TEMPERATURE RANGE:-20 to 180℃
- 设计制造DESIGN:GB/T-12237
- 法兰尺寸参照FLANGE DIMENSIONS:GB/ T-9113.1
- 法兰长度FACE TO FACE:GB/T-12221
- 检查与测试TEST:GB/T-13927

D-2FD CLASS 150#

- 防爆阀杆/全通径BLOW-OUT PROOF STEM/FULL PORT
- 适用温度范围TEMPERATURE RANGE:-20 to 180℃
- 设计制造DESIGN:ANSI B16.34
- 法兰尺寸参照FLANGE DIMENSIONS:ASME B16.5 CLASS150
- 法兰长度FACE TO FACE:ASME B16.1
- 检查与测试TEST:API-598 Pressure test:API598

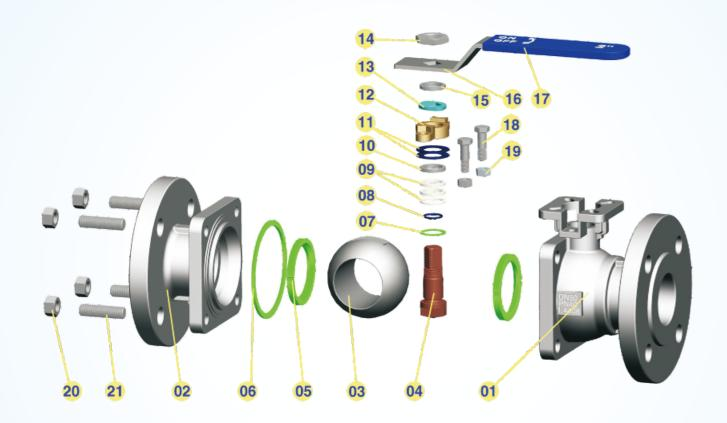




www.tanamachine.com 02



04



材质清单 MATERIALS LIST

NO.	零件名称 PART NAME	PN1	6/40	CLASS1	150/300	JIS-10K	DIN PN40
1	阀体 BODY	CF8M	CF8	CF8M	WCB	SCS13	1.4408
2	阀盖 END CAP	CF8M	CF8	CF8M	WCB	SCS13	1.4408
3	球 BALL	SS316	SS304	SS316	SS304	SS304	SS316
4	阀杆 STEM	SS316	SS304	SS316	SS304	SS304	SS316
5	阀座 SEAL	RTFE	RTFE	RTFE	RTFE	RTFE	RTFE
6	线条 BODY SEAL	PTFE	PTFE	PTFE	PTFE	PTFE	PTFE
7	杆密封 THRUST WASHER	PTFE	PTFE	PTFE	PTFE	PTFE	PTFE
8	O型圈 STEM O-RING	VITON	VITON	VITON	VITON	VITON	VITON
9	中头垫 STEM PACKING	PTFE	PTFE	PTFE	PTFE	PTFE	PTFE
10	填料压套 GLAND	SS304	SS304	SS304	SS304	SS304	SS304
11	碟簧 BELLEVILLE WASHER	SS304	SS304	SS304	SS304	SS304	SS304
12	填料压盖 Packing gland	SS304	SS304	SS304	SS304	SS304	SS304
13	定位片 STOP PLATE	SS304	SS304	SS304	SS304	SS304	SS304
14	螺帽 HANDLE NUT	SS304	SS304	SS304	SS304	SS304	SS304
15	金属垫 WASHER	SS304	SS304	SS304	SS304	SS304	SS304
16	手柄 HANDLE	SS304	SS304	SS304	SS304	SS304	SS304
17	胶套 LOCKING PAD	PLASTIC	PLASTIC	PLASTIC	PLASTIC	PLASTIC	PLASTIC
18	螺栓 BOIT	SS304	SS304	SS304	SS304	SS304	SS304
19	螺母 NUT	SS304	SS304	SS304	SS304	SS304	SS304
20	定位螺帽 STOP NUT	A193 Gr.B8					
21	定位螺丝 STOP BOIT	A194.Gr.8	A194.Gr.8	A194.Gr.8	A194.Gr.8	A194.Gr.8	A194.Gr.8

尺寸表 DIMENSIONS

GB(国标法	<u>兰</u>) DN1!	5-DN50	PN16/40	,DN65-[N100 PN	I 16								Unit:mm
SI	7F	D	L	Е	Н	H1	С	D1	D2	D3	Т	F	M-N	ISO5211
DN15	1/2"	15	130	112	48	9	9	46	65	95	14	2	4-14	F03/F04
DN20	3/4"	20	140	112	62	9	9	56	75	105	14	2	4-14	F03/F04
DN25	1"	25	150	136	64	11	11	65	85	115	14	2	4-14	F04/F05
DN32	1-1/4"	32	165	185	71	11	11	78	100	135	16	2	4-18	F04/F05
DN40	1-1/2"	38	180	198	76	14	14	84	110	145	16	2	4-18	F05/F07
DN50	2"	50	200	198	84.5	14	14	100	125	160	16	2	4-18	F05/F07
	2-1/2"		220			17							4-18	F07/F10
DN65		64		265	106.8		17	120	145	185	18	2		
DN80	3"	78	250	265	116.0	17	17	135	160	195	20	2	8-18	F07/F10
DN100	4"	100	280	325	154.5	17	17	156	180	215	20	2	8-18	F07/F10
1/2"~4" (1005011
SIZ		D	L	E	Н	H1	С	D1	D2	D3	T	F	M-N	ISO5211
DN15	1/2"	15	108	112	48	9	9	35.0	60.5	89.0	10.5	1.6	4-16	F03/F04
_DN20	3/4"	20	117	112	62	9	9	43.0	70.0	98.6	10.5	1.6	4-16	F03/F04
_DN25	1"	25	127	136	64	11	11	51.0	79.2	108.0	10.5	1.6	4-16	F04/F05
DN32	1-1/4"	32	140	185	71	11	11	63.5	88.9	117.5	11.2	1.6	4-16	F04/F05
DN40	1-1/2"	38	165	198	76	14	14	73.2	98.6	127.0	12.7	1.6	4-16	F05/F07
DN50	2"	50	178	198	84.5	14	14	92.0	120.7	152.5	14.3	1.6	4-19	F05/F07
DN65	2-1/2"	64	190	265	106.8	17	17	104.7	139.7	177.8	15.9	1.6	4-19	F07/F10
DN80	3"	78	203	265	116.0	17	17	127.0	152.4	190.5	17.5	1.6	4-19	F07/F10
DN100	4"	100	229	325	154.5	17	17	157.2	190.5	228.6	22.3	1.6	8-19	F07/F10
1/2"~4" (
SIZ		D	L	E	Н	H1	С	D1	D2	D3	T	F	M-N	ISO5211
DN15	1/2"	15	140	112	48	9	9	35.0	66.5	95.0	14.3	1.6	4-16	F03/F04
_DN20	3/4"	20	152	112	62	9	9	43.0	82.6	117.4	15.9	1.6	4-16	F03/F04
DN25	1"	25	165	136	64	11	9	51.0	88.9	124.0	17.5	1.6	4-16	F04/F05
DN32	1-1/4"	32	178	185	71	11	9	63.5	98.6	133.4	19.1	1.6	4-16	F04/F05
DN40	1-1/2"	38	190	198	76	14	14	73.2	114.3	155.5	20.6	1.6	4-16	F05/F07
DN50	2"	50	216	198	84.5	14	14	92.0	127.0	165.1	22.4	1.6	8-19	F05/F07
DN65	2-1/2"	64	241	265	106.8	17	17	104.7	149.4	190.5	25.4	1.6	8-19	F07/F10
DN80	3"	78	283	265	116.0	17	17	127.0	168.1	209.6	28.6	1.6	8-19	F07/F10
DN100	4"	100	305	325	154.5	17	17	157.2	200.2	254.0	31.8	1.6	8-19	F07/F10
10K 15A-														
SIZ		D	L	Е	Н	H1	С	D1	D2	D3	T	F	M-N	ISO5211
DN15	1/2"	15	108.0	112	48	9	9	51	70	95	12	1	4-15	F03/F04
DN20	3/4"	20	117.0	112	62	9	9	56	75	100	14	1	4-15	F03/F04
_DN25	1"	25	127.0	136	64	11	9	67	90	125	14	1	4-19	F04/F05
_DN32	1-1/4"	32	140.0	185	71	11	9	76	100	135	16	2	4-19	F04/F05
DN40	1-1/2"	38	165.0	198	76	14	14	81	105	140	16	2	4-19	F05/F07
DN50	2"	50	178.0	198	84.5	14	14	96	120	155	16	2	4-19	F05/F07
DN65	2-1/2"	64	190.0	265	106.8	17	17	116	140	175	18	2	4-19	F07/F10
DN80	3"	78	203.0	265	116.0	17	17	126	150	185	18	2	8-19	F07/F10
DN100	4"	100	229.0	325	154.5	17	17	151	175	210	18	2	8-19	F07/F10
DN15-DN	N50 PN16 ZE	5/40,DN6 D	65-DN100 L	D PN16 E	Н	H1	С	D1	D2	D3	Т	F	M-N	ISO5211
DN15	1/2"	15	115	112	48	9	9	45	65	95	14	2	4-14	F03/F04
DN20	3/4"	20	120	112	62	9	9	58	75	105	16	2	4-14	F03/F04
DN25	1"	25	125	136	64	11	9	68	85	115	16	2	4-14	F04/F05
DN32	1-1/4"	32	130	185	71	11	9	78	100	140	16	2	4-18	F04/F05
DN40	1-1/2"	38	140	198	76	14	14	88	110	150	16	2	4-18	F05/F07
DN50	2"	50	150	198	84.5	14	14	102	125	165	16	2	4-18	F05/F07
DN65	2-1/2"	64	170	265	106.8	17	17	122	145	185	16	2	4-18	F07/F10
DN80	3"	78	180	265	116.0	17	17	138	160	200	18	2	8-18	F07/F10
DN100	4"	100	190	325	154.5	17	17	158	180	200	18	2	8-18	F07/F10
		100	100	525	10 1.0	±,	Τ,	100	100	200	-0		0 10	10//110

03 WENZHOU TOPNOTCH MACHINE CO.,LTD.



D-2FD GB-PN16/40(国标法兰)

- 防爆阀杆/全通径 BLOW-OUT PROOF STEM/FULL PORT
- ISO 5211平台直接安装ISO 5211 DIRECT MOUNTING PAD
- 适用温度范围 TEMPERATURE RANGE: -20 to 180℃
- 设计制造 DESIGN: GB/T-12237
- 法兰尺寸参照 FLANGE DIMENSIONS: GB/ T-9113.1
- 法兰长度 FACE TO FACE: GB/T-12221
- 检查与测试 TEST: GB/T-13927

D-2FD CLASS 150/300#

- 防爆阀杆/全通径BLOW-OUT PROOF STEM/FULL PORT
- ISO 5211平台直接安装ISO 5211 DIRECT MOUNTING PAD
- 适用温度范围 TEMPERATURE RANGE:-20 to 180℃
- 设计制造 DESIGN:ANSI B16.34
- 法兰尺寸参照 FLANGE DIMENSIONS:ASME B16.5 CLASS150
- 法兰长度 FACE TO FACE:ASME B16.1
- 检查与测试 TEST:API-598 Pressure test:API598

D-2FD DIN PN16/40

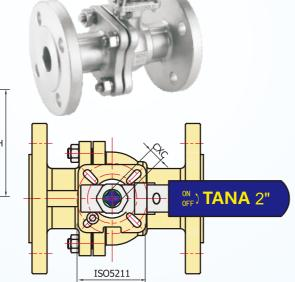
FULL PORT TWO-PIECE DIRECT MOUNTING PAD BALL VALVE FLANGE END

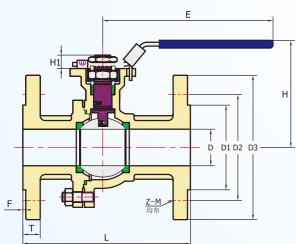
- 防爆阀杆/全通径 BLOW-OUT PROOF STEM/FULL PORT
- ISO 5211平台直接安装ISO 5211 DIRECT MOUNTING PAD
- 适用温度范围 TEMPERATURE RANGE: -20 to 180℃
- 设计制造 DESIGN: EN12516-1
- 法兰尺寸参照 FLANGE DIMENSIONS: EN 1092-1 TYPE 21 PN16/40(RF SF)
- 法兰长度 FACE TO FACE: EN 558-1F4/F5(DIN 3202 F4/F5)
- 检查与测试 TEST: EN-12266-1

D-2FD JIS-10K

- 防爆阀杆/全通径BLOW-OUT PROOF STEM/FULL PORT
- ISO 5211平台直接安装ISO 5211 DIRECT MOUNTING PAD
- 适用温度范围 TEMPERATURE RANGE: -20 to 180℃
- 设计制造 DESIGN: ANSI B16.34
- 法兰尺寸参照 FLANGE DIMENSIONS:JIS B2238 10K
- 法兰长度 FACE TO FACE: JIS B2002(ASME B16.1)

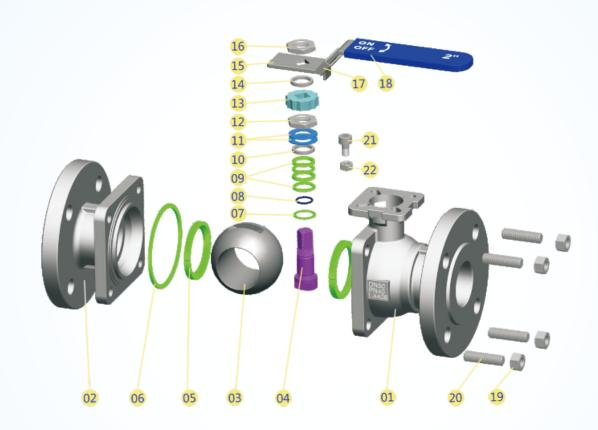






外形尺寸 OUTER SIZE

									01111.111111
SI	ZE	D	L-PN16	L-150LB	L-300LB	L-10K	L-PN40	E	Н
DN15	1/2"	15	130	108	140	108	115	132	72
DN20	3/4"	20	140	117	152	117	120	132	72
DN25	1"	25	150	127	165	127	125	170	88
DN32	1-1/4"	32	165	140	178	140	130	170	92
DN40	1-1/2"	38	180	165	190	165	140	230	125
DN50	2"	50	200	178	216	178	150	230	136
DN65	2-1/2"	64	220	190	241	190	170	230	155
DN80	3"	78	250	203	283	203	180	300	163
DN100	4"	100	280	229	305	229	190	300	178



材质清单 MATERIALS LIST

NO.	零件名称 PART NAME	PN1	6/40	CLASS1	L50/300	JIS-10K	DIN PN40
1	阀体 BODY	CF8M	CF8	CF8M	WCB	SCS13	1.4408
2	阀盖 END CAP	CF8M	CF8	CF8M	WCB	SCS13	1.4408
3	球 BALL	SS316	SS304	SS316	SS304	SS304	SS316
4	阀杆 STEM	SS316	SS304	SS316	SS304	SS304	SS316
5	阀座 SEAL	RTFE	RTFE	RTFE	RTFE	RTFE	RTFE
6	线条 BODY SEAL	PTFE	PTFE	PTFE	PTFE	PTFE	PTFE
7	杆密封 THRUST WASHER	PTFE	PTFE	PTFE	PTFE	PTFE	PTFE
8	O型圈 STEM O-RING	VITON	VITON	VITON	VITON	VITON	VITON
9	中头垫 STEM PACKING	PTFE	PTFE	PTFE	PTFE	PTFE	PTFE
10	填料压套 GLAND	SS304	SS304	SS304	SS304	SS304	SS304
11	碟簧 BELLEVILLE WASHER	SS304	SS304	SS304	SS304	SS304	SS304
12	下螺帽 STEM NUT	SS304	SS304	SS304	SS304	SS304	SS304
13	防松盖 STOP WASHER	SS304	SS304	SS304	SS304	SS304	SS304
14	垫片压簧 FILLING DAMPING RING	SS304	SS304	SS304	SS304	SS304	SS304
15	手柄 HANDLE	SS304	SS304	SS304	SS304	SS304	SS304
16	螺帽 HANDLE NUT	SS304	SS304	SS304	SS304	SS304	SS304
17	锁片 LOCKING PAD	SS304	SS304	SS304	SS304	SS304	SS304
18	胶套 HANDLE COVER	PLASTIC	PLASTIC	PLASTIC	PLASTIC	PLASTIC	PLASTIC
19	定位螺帽 STOP NUT	SS304	SS304	SS304	SS304	SS304	SS304
20	定位螺丝 STOP BOIT	SS304	SS304	SS304	SS304	SS304	SS304
21	螺栓 BOIT	A193 Gr.B8					
22	螺帽 NUT	A194.Gr.8	A194.Gr.8	A194.Gr.8	A194.Gr.8	A194 Gr.8	A194.Gr.8

WENZHOU TOPNOTCH MACHINE CO.,LTD.

www.tanamachine.com

Unit:mm



D-2FD GB-PN16/40(国标法兰)

- 防爆阀杆/全通径BLOW-OUT PROOF STEM/FULL PORT
- 适用温度范围TEMPERATURE RANGE:-20 to 180℃
- 设计制造DESIGN:GB/T-12237
- 法兰尺寸参照FLANGE DIMENSIONS:GB/ T-9113.1
- 法兰长度FACE TO FACE:GB/T-12221
- 检查与测试TEST:GB/T-13927

D-2FD CLASS 150/300#

- 防爆阀杆/全通径BLOW-OUT PROOF STEM/FULL PORT
- 适用温度范围TEMPERATURE RANGE:-20 to 180℃
- 设计制造DESIGN:ANSI B16.34
- 法兰尺寸参照FLANGE DIMENSIONS:ASME B16.5 CLASS150
- 法兰长度FACE TO FACE:ASME B16.1
- 检查与测试TEST:API-598 Pressure test:API598

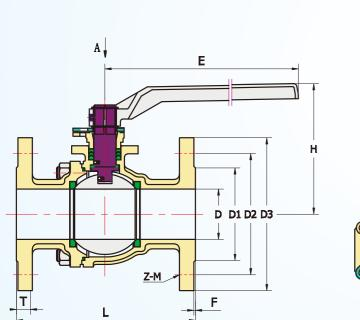
D-2FD JIS-10K

FULL PORT TWO-PIECE DIRECT MOUNTING PAD BALL VALVE FLANGE END

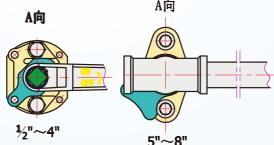
- 防爆阀杆/全通径BLOW-OUT PROOF STEM/FULL PORT
- 适用温度范围TEMPERATURE RANGE:-20 to 180℃
- 设计制造DESIGN:ANSI B16.34
- 法兰尺寸参照FLANGE DIMENSIONS:JIS B2238 10K
- 法兰长度FACE TO FACE:JIS B2002(ASME B16.1)
- 检查与测试TEST:API-598

D-2FD DIN PN16/40

- 防爆阀杆/全通径BLOW-OUT PROOF STEM/FULL PORT
- 适用温度范围TEMPERATURE RANGE:-20 to 180℃
- 设计制造DESIGN:EN12516-1
- 法兰尺寸参照FLANGE DIMENSIONS:
- EN 1092-1 TYPE 21 PN16/40(RF SF)
- 法兰长度FACE TO FACE:EN 558-1F4/F5(DIN 3202 F4/F5)
- 检查与测试TEST:EN-12266-1

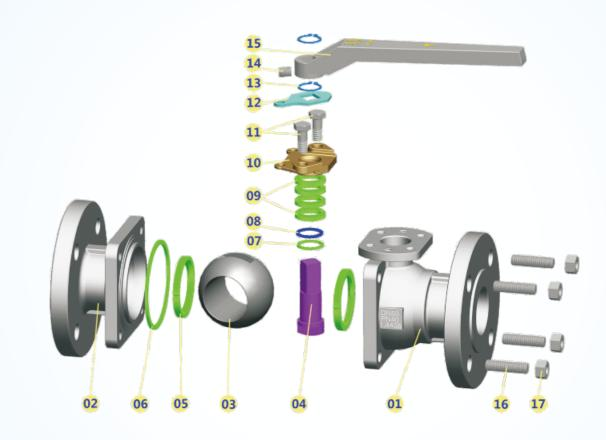






外形尺寸 OUTER SIZE

									Unit:mm
SI	ZE	D	L-PN16	L-150LB	L-300LB	L-10K	L-PN40	E	Н
DN15	1/2"	15	130	108	140	108	115	132	72
DN20	3/4"	20	140	117	152	117	120	132	72
DN25	1"	25	150	127	165	127	125	170	88
DN32	1-1/4"	32	165	140	178	140	130	170	92
DN40	1-1/2"	38	180	165	190	165	140	230	125
DN50	2"	50	200	178	216	178	150	230	136
DN65	2-1/2"	64	220	190	241	190	170	230	155
DN80	3"	78	250	203	283	203	180	300	163
DN100	4"	100	280	229	305	229	190	300	178



材质清单 MATERIALS LIST

NO.	零件名称 PART NAME	PN1	6/40	CLASS1	.50/300	JIS-10K	DIN PN40
1	阀体 BODY	CF8M	CF8	CF8M	WCB	SCS13	1.4408
2	阀盖 END CAP	CF8M	CF8	CF8M	WCB	SCS13	1.4408
3	球 BALL	SS316	SS304	SS316	SS304	SS304	SS316
4	阀杆 STEM	SS316	SS304	SS316	SS304	SS304	SS316
5	阀座 SEAL	RTFE	RTFE	RTFE	RTFE	RTFE	RTFE
6	线条 BODY SEAL	PTFE	PTFE	PTFE	PTFE	PTFE	PTFE
7	杆密封 THRUST WASHER	PTFE	PTFE	PTFE	PTFE	PTFE	PTFE
8	O型圈 STEM O-RING	VITON	VITON	VITON	VITON	VITON	VITON
9	中头垫 STEM PACKING	PTFE	PTFE	PTFE	PTFE	PTFE	PTFE
10	填料压套 GLAND	SS304	SS304	SS304	SS304	SS304	SS304
11	六角螺栓 GLAND BOIT	SS304	SS304	SS304	SS304	SS304	SS304
12	定位片 STOP PLATE	SS304	SS304	SS304	SS304	SS304	SS304
13	卡簧 SNAP RING	SS304	SS304	SS304	SS304	SS304	SS304
14	紧定螺丝 SET BOLT	SS304	SS304	SS304	SS304	SS304	SS304
15	手柄 HANDLE	SS304	SS304	SS304	SS304	SS304	SS304
16	螺栓 BOIT	A193 GR.B8					
17	螺帽 NUT	A194.GR.8	A194.GR.8	A194.GR.8	A194.GR.8	A194 GR.8	A194.GR.8

07 WENZHOU TOPNOTCH MACHINE CO.,LTD. www.tanamachine.com

10

DN15~DN100(1/2" ~4")

一片式全通径高平台法兰球阀

FULL PORT ONE-PIECE DIRECT MOUNTING PAD

BALL VALVE FLANGE END

防爆阀杆/全通径BLOW-OUT PROOF STEM/FULL PORT

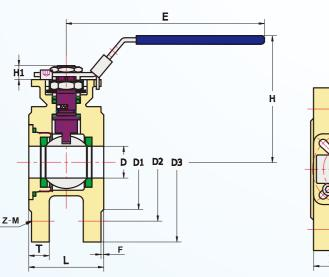
带ISO5211平台 ISO 5211 MOUNTING DEVICE

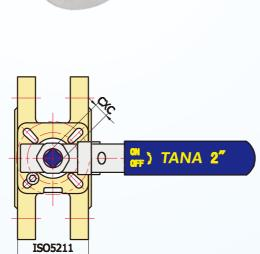
适用温度范围 TEMPERATURE RANGE: -20 to180℃

法兰尺寸参照FLANGE DIMENSIONS:

EN 1092-1 Pn16 ANSI B16.5 CLASS 150

检查测试TEST: EN-12266-1 API-598





D-1FD GB(国标法兰) DN15-DN50 PN16/40, DN65-DN100 PN16

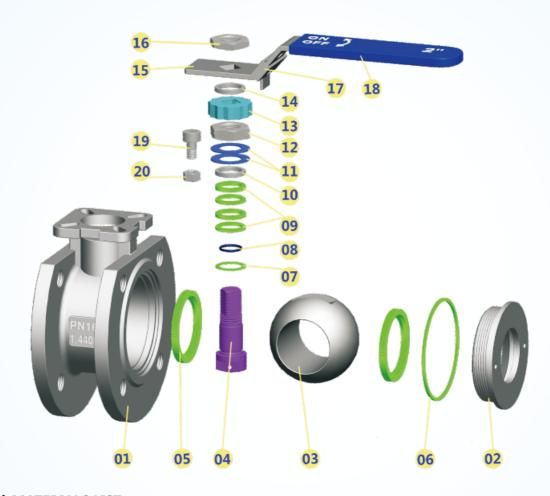
Unit:mm

SI	ZE	D	L	Е	Н	H1	C	D1	D2	D3	T	F	M-N	ISO5211
DN15	1/2"	15	35	116	75	9	9	46	65	95	14	2	4-14	F03/F04
DN20	3/4"	20	38	116	80	9	9	56	75	105	14	2	4-14	F03/F04
DN25	1"	25	44	165	80	11	11	65	85	115	14	2	4-14	F04/F05
DN32	1-1/4"	32	54	165	90	11	11	78	100	135	16	2	4-18	F04/F05
DN40	1-1/2"	38	62	193	95	14	14	84	110	145	16	2	4-18	F05/F07
DN50	2"	50	80	193	110	14	14	100	125	160	16	2	4-18	F05/F07
DN65	2-1/2"	64	101	235	150	17	17	120	145	185	18	2	4-18	F07/F10
DN80	3"	78	118	235	165	17	17	135	160	195	20	2	8-18	F07/F10
DN100	4"	100	150	266	185	17	17	156	180	215	20	2	8-18	F07/F10

D-1FD 1/2"~4" Class150

Unit:mm

SI	ZE	D	L	E	Н	H1	С	D1	D2	D3	T	F	M-N	ISO5211
DN15	1/2"	15	35	116	70	9	9	35	60.5	89.0	10.5	1.6	4-16	F03/F04
DN20	3/4"	20	38	116	74	9	9	43	70.0	98.6	10.5	1.6	4-16	F03/F04
DN25	1"	25	42	165	75	11	11	51	79.2	108.0	10.5	1.6	4-16	F04/F05
DN32	1-1/4"	32	54	165	87	11	11	63	88.9	117.5	11.2	1.6	4-16	F04/F05
DN40	1-1/2"	38	62	193	90	14	14	73	98.6	127.0	12.7	1.6	4-16	F05/F07
DN50	2"	50	80	193	99	14	14	92	120.7	152.5	14.3	1.6	4-19	F05/F07
DN65	2-1/2"	64	101	235	141	17	17	104.7	139.7	177.8	15.9	1.6	4-19	F07/F10
DN80	3"	78	118	235	150	17	17	127	152.4	190.5	17.5	1.6	4-19	F07/F10
DN100	4"	100	153	266	172	17	17	157.2	190.5	228.6	22.3	1.6	8-19	F07/F10



材质清单 MATERIALS LIST

NO.	零件名称 PART NAME	PN1	6/40	CLAS	SS150
1	阀体 BODY	CF8M	CF8	CF8M	WCB
2	阀盖 END CAP	CF8M	CF8	CF8M	WCB
3	球 BALL	SS316	SS304	SS316	SS304
4	阀杆 STEM	SS316	SS304	SS316	SS304
5	阀座 SEAL	RTFE	RTFE	RTFE	RTFE
6	线条 BODY SEAL	PTFE	PTFE	PTFE	PTFE
7	杆密封 THRUST WASHER	PTFE	PTFE	PTFE	PTFE
8	O型圈 STEM O-RING	VITON	VITON	VITON	VITON
9	中头垫 STEM PACKING	PTFE	PTFE	PTFE	PTFE
10	填料压套 GLAND	SS304	SS304	SS304	SS304
11	碟簧 BELLEVILLE WASHER	SS304	SS304	SS304	SS304
12	下螺帽 STEM NUT	SS304	SS304	SS304	SS304
13	防松盖 STOP WASHER	SS304	SS304	SS304	SS304
14	垫片压簧 FILLING DAMPING RING	SS304	SS304	SS304	SS304
15	手柄 HANDLE	SS304	SS304	SS304	SS304
16	螺帽 HANDLE NUT	SS304	SS304	SS304	SS304
17	锁片 LOCKING PAD	SS304	SS304	SS304	SS304
18	胶套 HANDLE COVER	PLASTIC	PLASTIC	PLASTIC	PLASTIC
19	定位螺丝 STOP BOIT	SS304	SS304	SS304	SS304
20	定位螺帽 STOP NUT	SS304	SS304	SS304	SS304

WENZHOU TOPNOTCH MACHINE CO.,LTD. 09 www.tanamachine.com

FULL PORT THREE-PIECE MOUNTING PAD BALL VALVE FLANGE END



D-3FD GB-PN16/40(国标法兰)

- 防爆阀杆/全通径 BLOW-OUT PROOF STEM/FULL PORT
- ISO 5211平台直接安装ISO 5211 DIRECT MOUNTING PAD
- 适用温度范围 TEMPERATURE RANGE:-20 to 180℃
- 设计制造DESIGN: GB/T-12237
- 法兰尺寸参照 FLANGE DIMENSIONS: GB/ T-9113.1
- 法兰长度 FACE TO FACE: GB/T-12221
- 检查与测试 TEST: GB/T-13927

D-3FD CLASS 150/300#

- 防爆中轴/全流BLOW-OUT PROOF STEM/FULL PORT
- ISO 5211平台直接安装ISO 5211 DIRECT MOUNTING PAD
- 适用温度范围TEMPERATURE RANGE: -20 to 180℃
- 设计制造DESIGN:ANSI B16.34
- 法兰尺寸参照FLANGE DIMENSIONS: ASME B16.5 CLASS150
- 法兰长度FACE TO FACE: ASME B16.1
- 检查与测试TEST:API-598 Pressure test:API598

D-2FD JIS-10K

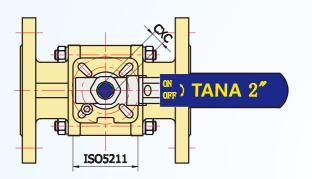
- 防爆阀杆/全通径BLOW-OUT PROOF STEM/FULL PORT
- ISO 5211平台直接安装ISO 5211 DIRECT MOUNTING PAD
- 适用温度范围TEMPERATURE RANGE: -20 to 180℃
- 设计制造DESIGN: ANSI B16.34
- 法兰尺寸参照FLANGE DIMENSIONS: JIS B2238 10K
- 法兰长度FACE TO FACE: JIS B2002(ASME B16.1)
- 检查与测试TEST: API-598

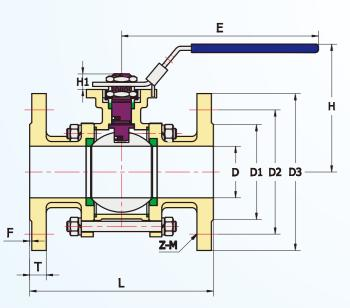
D-3FD DIN PN16/40

- 防爆中轴/全流 BLOW-OUT PROOF STEM/FULL PORT
- ISO 5211平台直接安装 ISO 5211 DIRECT MOUNTING PAD
- 适用温度范围 TEMPERATURE RANGE:-20 to 180℃
- 设计制造DESIGN:EN12516-1
- 法兰尺寸参照 FLANGE DIMENSIONS:

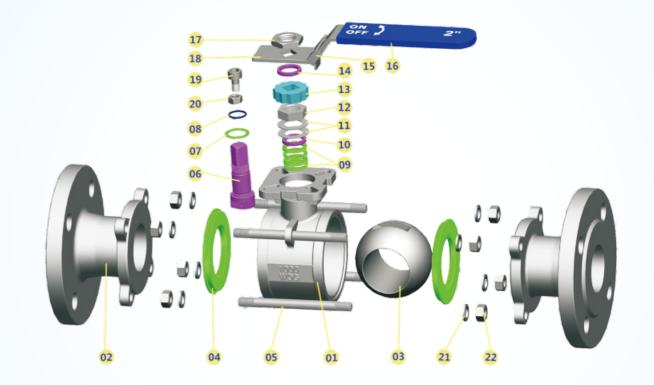
EN 1092-1 TYPE 21 PN16/40(RF SF)

- 法兰长度 FACE TO FACE: EN 558-1F4/F5(DIN 3202 F4/F5)
- 检查与测试 TEST: EN-12266-1









材质清单 MATERIALS LIST

NO.	零件名称 PART NAME	PN16	5/40	CLASS1	150/300	JIS-10K	DIN PN40
1	阀体 BODY	CF8M	CF8	CF8M	WCB	SCS13	1.4408
2	阀盖 END CAP	CF8M	CF8	CF8M	WCB	SCS13	1.4408
3	球 BALL	SS316	SS304	SS316	SS304	SS304	SS316
4	阀座 SEAL	RTFE	RTFE	RTFE	RTFE	RTFE	RTFE
5	螺栓 STUD	PTFE	PTFE	PTFE	PTFE	PTFE	PTFE
6	阀杆 STEM	SS316	SS304	SS316	SS304	SS304	SS316
7	杆密封 THRUST WASHER	PTFE	PTFE	PTFE	PTFE	PTFE	PTFE
8	O型圈 STEM O-RING	VITON	VITON	VITON	VITON	VITON	VITON
9	中头垫 STEM PACKING	PTFE	PTFE	PTFE	PTFE	PTFE	PTFE
10	填料压套 GLAND	SS304	SS304	SS304	SS304	SS304	SS304
11	碟簧 BELLEVILLE WASHER	SS304	SS304	SS304	SS304	SS304	SS304
12	下螺帽 STEM NUT	SS304	SS304	SS304	SS304	SS304	SS304
13	防松盖 STOP WASHER	SS304	SS304	SS304	SS304	SS304	SS304
14	垫片压簧 FILLING DAMPING RING	SS304	SS304	SS304	SS304	SS304	SS304
15	锁片 LOCKING PAD	SS304	SS304	SS304	SS304	SS304	SS304
16	胶套 HANDLE COVER	PLASTIC	PLASTIC	PLASTIC	PLASTIC	PLASTIC	PLASTIC
17	螺帽 HANDLE NUT	SS304	SS304	SS304	SS304	SS304	SS304
18	手柄 HANDLE	SS304	SS304	SS304	SS304	SS304	SS304
19	定位螺丝 STOP BOIT	SS304	SS304	SS304	SS304	SS304	SS304
20	定位螺帽 STOP NUT	SS304	SS304	SS304	SS304	SS304	SS304
21	弹垫 STUD	A193 Gr.B8					
22	螺帽 NUT	A194.Gr.8	A194.Gr.8	A194.Gr.8	A194.Gr.8	A194 Gr.8	A194.Gr.8

11 WENZHOU TOPNOTCH MACHINE CO.,LTD. www.tanamachine.com





DN50

DN65

DN80

DN100

2"

2-1/2"

3"

4"

50

64

78

100

150 198

265

265

325

170

180

190

84.5

106.8

116.0

154.5

14

17

17

17

14

17

17

17

102

122

138

158

125

145

160

180

165

185

200

200

16

16

18

18

2

2 4-18 F05/F07

4-18 F07/F10

8-18 F07/F10

8-18 F07/F10

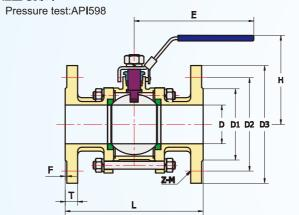
SI	ZE	D	L	Ε	Н	H1	C	D1	D2	D3	Т	F	M-N	ISO52
DN15	1/2"	15	130	112	48	9	9	46	65	95	14	2	4-14	F03/F
DN20	3/4"	20	140	112	62	9	9	56	75	105	14	2	4-14	F03/F
DN25	1"	25	150	136	64	11	11	65	85	115	14	2	4-14	F04/F
DN32	1-1/4"	32	165	185	71	11	11	78	100	135	16	2	4-18	F04/F
DN40	1-1/2"	38	180	198	76	14	14	84	110	145	16	2	4-18	F05/F
DN50	2"	50	200	198	84.5	14	14	100	125	160	16	2	4-18	F05/F
DN65	2-1/2"	64	220	265	106.8	17	17	120	145	185	18	2	4-18	F07/F
DN80	3"	78	250	265	116.0	17	17	135	160	195	20	2	8-18	F07/I
DN100	4"	100	280	325	154.5	17	17	156	180	215	20	2	8-18	F07/I
1/2"~4" (Class150													
SI	ZE	D	L	Е	Н	H1	С	D1	D2	D3	Т	F	M-N	ISO5
DN15	1/2"	15	108	112	48	9	9	35.0	60.5	89.0	10.5	1.6	4-16	F03/
DN20	3/4"	20	117	112	62	9	9	43.0	70.0	98.6	10.5	1.6	4-16	F03/
DN25	1"	25	127	136	64	11	11	51.0	79.2	108.0	10.5	1.6	4-16	F04/
DN32	1-1/4"	32	140	185	71	11	11	63.5	88.9	117.5	11.2	1.6	4-16	F04/
DN40	1-1/2"	38	165	198	76	14	14	73.2	98.6	127.0	12.7	1.6	4-16	F05/
DN50	2"	50	178	198	84.5	14	14	92.0	120.7	152.5	14.3	1.6	4-19	F05/
DN65	2-1/2"	64	190	265	106.8	17	17	104.7	139.7	177.8	15.9	1.6	4-19	F07/
DN80	3"	78	203	265	116.0	17	17	127.0	152.4	190.5	17.5	1.6	4-19	F07/
DN100	4"	100	229	325	154.5	17	17	157.2	190.5	228.6	22.3	1.6	8-19	F07/
.0K 15A-	100A													
SI	ZE	D	L	Е	Н	H1	С	D1	D2	D3	Т	F	M-N	ISO5
DN15	1/2"	15	108.0	112	48	9	9	51	70	95	12	1	4-15	F03/
DN20	3/4"	20	117.0	112	62	9	9	56	75	100	14	1	4-15	F03/
DN25	1"	25	127.0	136	64	11	9	67	90	125	14	1	4-19	F04/
DN32	1-1/4"	32	140.0	185	71	11	9	76	100	135	16	2	4-19	F04/
DN40	1-1/2"	38	165.0	198	76	14	14	81	105	140	16	2	4-19	F05/
DN50	2"	50	178.0	198	84.5	14	14	96	120	155	16	2	4-19	F05/
DN65	2-1/2"	64	190.0	265	106.8	17	17	116	140	175	18	2	4-19	F07/
DN80	3"	78	203.0	265	116.0	17	17	126	150	185	18	2	8-19	F07/
DN100	4"	100	229.0	325	154.5	17	17	151	175	210	18	2	8-19	F07/
)N15-DN	N50 PN16	/40,DN6	65-DN100) PN16										
SI	ZE	D	L	Ε	Н	H1	С	D1	D2	D3	Т	F	M-N	ISO5
DN15	1/2"	15	115	112	48	9	9	45	65	95	14	2	4-14	F03/
DN20	3/4"	20	120	112	62	9	9	58	75	105	16	2	4-14	F03/
DN25	1"	25	125	136	64	11	9	68	85	115	16	2	4-14	F04/
DN32	1-1/4"	32	130	185	71	11	9	78	100	140	16	2	4-18	F04/
DN40	1-1/2"	38	140	198	76	14	14	88	110	150	16	2	4-18	F05/

D-3FD GB-PN16/40(国标法兰)

- 防爆阀杆/全通径BLOW-OUT PROOF STEM/FULL PORT
- 适用温度范围TEMPERATURE RANGE: -20 to 180℃
- 设计制造DESIGN: GB/T-12237
- 法兰尺寸参照FLANGE DIMENSIONS: GB/ T-9113.1
- 法兰长度FACE TO FACE: GB/T-12221
- 检查与测试TEST: GB/T-13927

D-3FD CLASS 150#

- •防爆阀杆/全通径 BLOW-OUT PROOF STEM/FULL PORT
- •适用温度范围 TEMPERATURE RANGE: -20 to 180℃
- •设计制造 DESIGN: ANSI B16.34
- •法兰尺寸参照 FLANGE DIMENSIONS: ASME B16.5 CLASS150
- •法兰长度 FACE TO FACE: ASME B16.1
- •检查与测试 TEST:API-598



D-3FD JIS-10K

- 防爆阀杆/全通径BLOW-OUT PROOF STEM/FULL PORT
- 适用温度范围TEMPERATURE RANGE: -20 to 180℃
- 设计制造DESIGN: ANSI B16.34
- 法兰尺寸参照FLANGE DIMENSIONS: JIS B2238 10K
- 法兰长度FACE TO FACE: JIS B2002(ASME B16.1)
- 检查与测试TEST: API-598

D-3FD DIN PN16/40

- •防爆阀杆/全通径 BLOW-OUT PROOF STEM/FULL PORT
- •适用温度范围 TEMPERATURE RANGE: -20 to 180℃
- •设计制造 DESIGN: EN12516-1
- •法兰尺寸参照 FLANGE DIMENSIONS:

EN 1092-1 TYPE 21 PN16/40(RF SF)

- •法兰长度 FACE TO FACE: EN 558-1F4/F5(DIN 3202 F4/F5)
- •检查与测试 TEST: EN-12266-1



外形尺寸 OUTER SIZE


Unit:mm

SI	ZE	D	L-PN16	L-150LB	L-10K	L-PN40	E	Н
DN15	1/2"	15	130	108	108	115	132	72
DN20	3/4"	20	140	117	117	120	132	72
DN25	1"	25	150	127	127	125	170	88
DN32	1-1/4"	32	165	140	140	130	170	92
DN40	1-1/2"	38	180	165	165	140	230	125
DN50	2"	50	200	178	178	150	230	136
DN65	2-1/2"	64	220	190	190	170	230	155
DN80	3"	78	250	203	203	180	300	163
DN100	4"	100	280	229	229	190	300	178

WENZHOU TOPNOTCH MACHINE CO.,LTD. 13 14 www.tanamachine.com















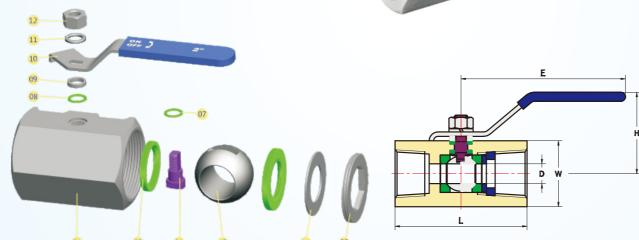






- 适用温度范围TEMPERATURE RANGE:-20 to 280℃
- 使用压力PRESSURE: PN63/1000WOG
- 适用介质APPLICABLE MEDIA: 水 WATER、气GAS、油OIL
- 设计制造DESIGN: GB/T-12224/ANSI B16.34
- 螺纹标准THREAD: BSPT/BSP/NPT/DIN/JIS/RC/G
- 检查与测试TEST: GB/T-13927/API598
- 气压测试AIR TEST: 0.8MPA





材质清单 MATERIALS LIST

NO.	零件名称 PART NAME	材质 MATE	RIALS LIST
1	阀体 BODY	SS316	A105
2	阀盖 END CAP	SS316	A105
3	球 BALL	SS316	SS304
4	阀杆 STEM	SS316	SS304
5	阀座 SEAL	RTFE	RTFE
6	阀座护垫 GLAND	PTFE	PTFE
7	杆密封 THRUST WASHER	PTFE	PTFE
8	中头垫 STEM PACKING	PTFE	PTFE
9	填料压套 GLAND	SS304	SS304
10	手柄 HANDLE	SS304	SS304
11	弹垫 STUD	A193 Gr.B8	A193 Gr.B8
12	螺帽 NUT	A194.Gr.8	A194.Gr.8

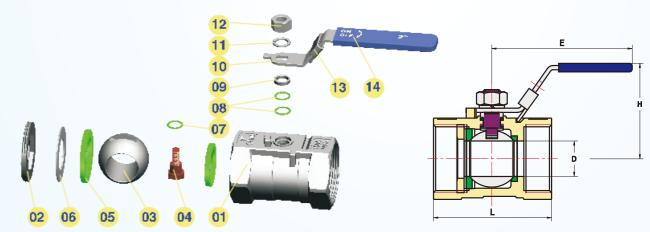
外形尺寸 OUTER SIZE

SIZE	D	L	E	Н	W
1/4"	5	46	75	28	17.5
3/8"	7	51	75	31	21
1/2"	9	57	95	34	28.5
3/4"	12.5	65	95	43	34.5
1"	15	76	110	52	40.5
1-1/4"	20	92	110	52	53.5
1-1/2"	25	98	140	65	57.5
2"	32	114	140	70	73

• 防爆阀杆/缩径BLOW-OUT PROOF STEM/REDUCE PORT

- 适用温度范围TEMPERATURE RANGE:-20 to 280℃
- 使用压力PRESSURE:PN63/1000WOG
- 适用介质APPLICABLE MEDIA:水WATER、气GAS、油OIL
- 设计制造DESIGN:GB/T-12224/ANSI B16.34
- 螺纹标准THREAD:BSPT/BSP/NPT/DIN/JIS/RC/G
- 检查与测试TEST:GB/T-13927/API598
- 气压测试AIR TEST:0.8MPA





材质清单 MATERIALS LIST

NO.	零件名称 PART NAME	材质 MATE	RIALS LIST
1	阀体 BODY	CF8M	Cf8
2	阀盖 END CAP	CF8M	CF8
3	球 BALL	SS316	SS304
4	阀杆 STEM	SS316	SS304
5	阀座 SEAL	RTFE	RTFE
6	阀座护垫 GLAND	PTFE	PTFE
7	杆密封 THRUST WASHER	PTFE	PTFE
8	中头垫 STEM PACKING	PTFE	PTFE
9	填料压套 GLAND	SS304	SS304
10	手柄 HANDLE	SS304	SS304
11	弹垫 STUD	A193 Gr.B8	A193 Gr.B8
12	螺帽 NUT	A194.Gr.8	A194.Gr.8
13	锁片 LOCKING PAD	SS304	SS304
14	胶套 HANDLE COVER	PLASTIC	PLASTIC

外形尺寸 OUTER SIZE

Unit:mm

18

SIZE	D	L	Е	Н	W
1/4"	5	46	75	28	17.5
3/8"	7	51	75	31	21
1/2"	9	57	95	34	28.5
3/4"	12.5	65	95	43	34.5
1"	15	76	110	52	40.5
1-1/4"	20	92	110	52	53.5
1-1/2"	25	98	140	65	57.5
2"	32	114	140	70	73

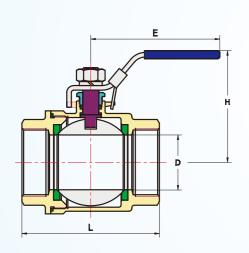
WENZHOU TOPNOTCH MACHINE CO.,LTD.

Unit:mm





- 防爆阀杆/全通径BLOW-OUT PROOF STEM/FULL PORT
- 适用温度范围TEMPERATURE RANGE:-20 to 280℃
- 使用压力PRESSURE:PN63/1000WOG
- 适用介质APPLICABLE MEDIA:水WATER、气GAS、油OIL
- 设计制造DESIGN:GB/T-12224/ANSI B16.34
- 螺纹标准THREAD:BSPT/BSP/NPT/DIN/JIS/RC/G
- 检查与测试TEST:GB/T-13927/API598
- 气压测试AIR TEST:0.8MPA



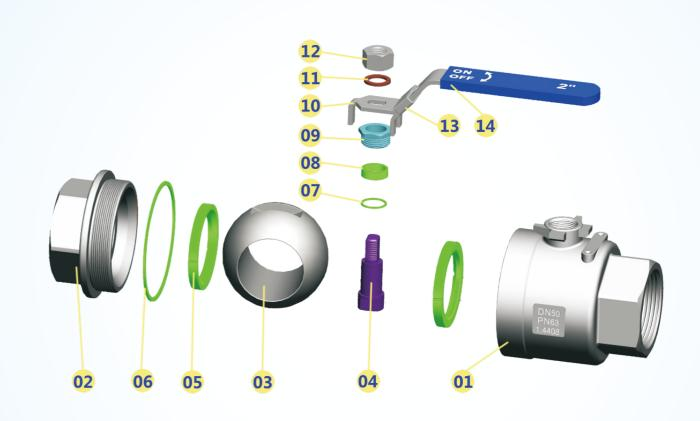


二片式内螺纹球阀

2PC BALL VALVE THREAD END

材质清单 MATERIALS LIST

C	175			L		г	
5.	IZE	D	1	2	③-M3	E	Н
DN8	1/4"	10	55	55	55	11.5	50
DN10	3/8"	12	55	55	60	11.5	50
DN15	1/2"	15	63	55	75	14	58
DN20	3/4"	20	73	62	80	15	62
DN25	1"	25	84	72	90	15	72
DN32	1-1/4"	32	98	83	110	18	80
DN40	1-1/2"	38	106	94	120	19	90
DN50	2"	50	121	113	140	19	98
DN65	2-1/2"	64	160	140	185	23	125
DN80	3"	78	185	170	205	25	138
DN100	4"	100	225	205	240	28	156



材质清单 MATERIALS LIST

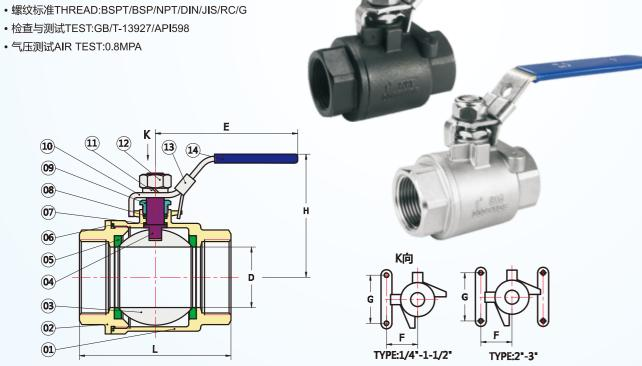
NO.	零件名称 PART NAME		材质 MATERIALS LIST	
1	阀体 BODY	CF8M	CF8	WCB
2	阀盖 END CAP	CF8M	CF8	WCB
3	球 BALL	SS316	SS304	SS304
4	阀杆 STEM	SS316	SS304	SS304
5	阀座 SEAL	RTFE	RTFE	RTFE
6	线条 BODY SEAL	PTFE	PTFE	PTFE
7	杆密封 THRUST WASHER	PTFE	PTFE	PTFE
8	中头垫 STEM PACKING	PTFE	PTFE	PTFE
9	填料压套 GLAND	SS304	SS304	SS304
10	手柄 HANDLE	SS304	SS304	SS304
11	弹垫 STUD	A193 Gr.B8	A193 Gr.B8	A193 Gr.B8
12	螺帽 NUT	A194.Gr.8	A194.Gr.8	A194.Gr.8
13	锁片 LOCKING PAD	SS304	SS304	SS304
14	胶套 HANDLE COVER	PLASTIC	PLASTIC	PLASTIC
	· · · · · · · · · · · · · · · · · · ·		· · · · · · · · · · · · · · · · · · ·	

WENZHOU TOPNOTCH MACHINE CO.,LTD. 19 20 www.tanamachine.com



- 防爆阀杆/全通径BLOW-OUT PROOF STEM/FULL PORT
- 适用温度范围TEMPERATURE RANGE:-20 to 280℃
- 使用压力PRESSURE:2000WOG

- 适用介质APPLICABLE MEDIA:水WATER、气GAS、油OIL
- 设计制造DESIGN:ANSI B16.34



材质清单 MATERIALS LIST

NO.	零件名称 PART NAME	材质	MATERIALS	LIST
1	阀体 BODY	CF8M	CF8	WCB
2	阀盖 END CAP	CF8M	CF8	WCB
3	球 BALL	SS316	SS304	SS304
4	阀杆 STEM	SS316	SS304	SS304
5	阀座 SEAL	RTFE	RTFE	RTFE
6	线条 BODY SEAL	PTFE	PTFE	PTFE
7	杆密封 THRUST WASHER	PTFE	PTFE	PTFE
8	中头垫 STEM PACKING	PTFE	PTFE	PTFE
9	填料压套 GLAND	SS304	SS304	SS304
10	手柄 HANDLE	SS304	SS304	SS304
11	弹垫 STUD	A193 Gr.B8	A193 Gr.B8	A193 Gr.B8
12	螺帽 NUT	A194.Gr.8	A194.Gr.8	A194.Gr.8
13	锁片 LOCKING PAD	SS304	SS304	SS304
14	胶套 HANDLE COVER	PLASTIC	PLASTIC	PLASTIC

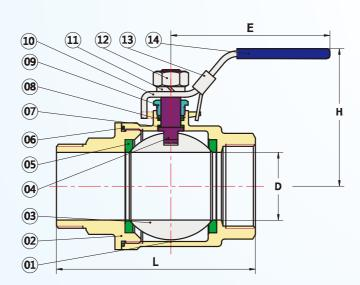
外形尺寸 OUTER SIZE

SIZE	D	L	E	Н	F	G
1/4"	11.5	60	102	46	12.7	28.5
3/8"	12	60	102	46	12.7	28.5
1/2"	25	62	105	50	12.7	28.5
3/4"	20	74	120	56	22.1	35
1"	25	83	150	74	22.1	35
1-1/4"	32	94	163	79	23.6	38
1-1/2"	38	110	170	82	23.6	38
2"	49	125	180	94	23.6	38
2-1/2"	65	158	220	130	35	54
3"	78	185	245	145	35	54

Unit:mm

• 防爆阀杆/全通径BLOW-OUT PROOF STEM/FULL PORT

- 适用温度范围TEMPERATURE RANGE:-20 to 280℃
- 使用压力PRESSURE:PN63/1000WOG
- 适用介质APPLICABLE MEDIA:水WATER、气GAS、油OIL
- 设计制造DESIGN:GB/T-12224/ANSI B16.34
- 螺纹标准THREAD:BSPT/BSP/NPT/DIN/JIS/RC/G
- 检查与测试TEST:GB/T-13927/API598
- 气压测试AIR TEST:0.8MPA



材质清单 MATERIALS LIST

NO.	零件名称 PART NAME	材质!	MATERIALS	LIST
1	阀体 BODY	CF8M	CF8	WCB
2	阀盖 END CAP	CF8M	CF8	WCB
3	球 BALL	SS316	SS304	SS304
4	阀杆 STEM	SS316	SS304	SS304
5	阀座 SEAL	RTFE	RTFE	RTFE
6	线条 BODY SEAL	PTFE	PTFE	PTFE
7	杆密封 THRUST WASHER	PTFE	PTFE	PTFE
8	中头垫 STEM PACKING	PTFE	PTFE	PTFE
9	填料压套 GLAND	SS304	SS304	SS304
10	手柄 HANDLE	SS304	SS304	SS304
11	弹垫 STUD	A193 Gr.B8	A193 Gr.B8	A193 Gr.B8
12	螺帽 NUT	A194.Gr.8	A194.Gr.8	A194.Gr.8
13	锁片 LOCKING PAD	SS304	SS304	SS304
14	胶套 HANDLE COVER	PLASTIC	PLASTIC	PLASTIC

外形尺寸 OUTER SIZE

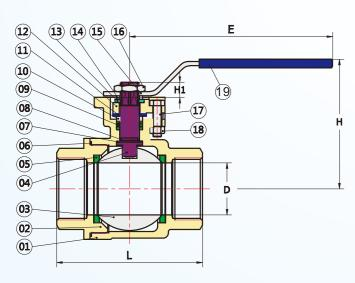
	-	
SIZE D L	E	Н
1/4" 8 75	102	42
3/8" 10 75	102	42
1/2" 15 75	98	58
3/4" 20 85	118	65
1" 25 95	126	64
1-1/4" 32 115	136	80
1-1/2" 40 130	145	86
2" 50 155	173	95.5

WENZHOU TOPNOTCH MACHINE CO.,LTD. 21 22 www.tanamachine.com

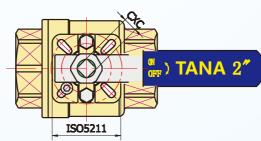
TANA®



- 防爆阀杆/全通径BLOW-OUT PROOF STEM/FULL PORT
- 适用温度范围TEMPERATURE RANGE:-20 to 280℃
- 使用压力PRESSURE:PN63/1000WOG
- 适用介质APPLICABLE MEDIA:水WATER、气GAS、油OIL
- 设计制造DESIGN:GB/T-12224/ANSI B16.34
- •螺纹标准THREAD:BSPT/BSP/NPT/DIN/JIS/RC/G
- 检查与测试TEST:GB/T-13927/API598
- 气压测试AIR TEST:0.8MPA







Unit:mm

材质清单 MATERIALS LIST

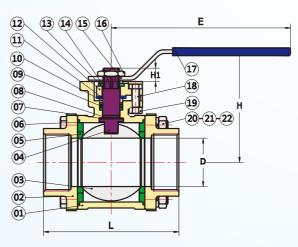
NO.	零件名称 PART NAME	材质 MATERIALS LIST		
1	阀体 BODY	CF8M	Cf8	
2	阀盖 END CAP	CF8M	CF8	
3	球 BALL	SS316	SS304	
4	阀杆 STEM	SS316	SS304	
5	阀座 SEAL	RTFE	RTFE	
6	线条 BODY SEAL	PTFE	PTFE	
7	杆密封 THRUST WASHER	PTFE	PTFE	
8	O型圈 STEM O-RING	VITON	VITON	
9	中头垫 STEM PACKING	PTFE	PTFE	
10	填料压套 GLAND	SS304	SS304	
11	碟簧 BELLEVILLE WASHER	SS304	SS304	
12	填料压套 GLAND	SS304	SS304	
13	定位片 STOP WASHER	SS304	SS304	
14	金属垫 WASHER	SS304	SS304	
15	手柄 HANDLE	SS304	SS304	
16	螺帽 HANDLE NUT	SS304	SS304	
17	螺栓 BOLT	SS304	SS304	
18	螺母 NUT	SS304	SS304	
19	胶套 HANDLE COVER	PLASTIC	PLASTIC	

外形尺寸 OUTER SIZE

SIZE	D	L	E	Н	H1	С
1/2"	15	62	120	70	9	9
3/4"	20	74	137	78	9	11
1"	25	86	137	82	11	11
1-1/4"	32	96	187	88	11	11
1-1/2"	38	108	187	93	14	11
2"	50	120	187	103	14	14
2-1/2"	65	160	315	165	17	17
3"	85	185	315	180	17	17
4"	100	225	265	200	17	17

- 防爆阀杆/全通径BLOW-OUT PROOF STEM/FULL PORT
- 适用温度范围TEMPERATURE RANGE:-20 to 280℃
- 使用压力PRESSURE:PN63/1000WOG
- 适用介质APPLICABLE MEDIA:水WATER、气GAS、油OIL
- 设计制造DESIGN:GB/T-12224/ANSI B16.34
- 螺纹标准THREAD:BSPT/BSP/NPT/DIN/JIS/RC/G
- 检查与测试TEST:GB/T-13927/API598
- 气压测试AIR TEST:0.8MPA





BW D T DI SW L L ISO5211

材质清单 MATERIALS LIST

NO.	零件名称 PART NAME	材质 MATE	RIALS LIST
1	阀体 BODY	CF8M	CF8
2	阀盖 END CAP	CF8M	CF8
3	球 BALL	SS316	SS304
4	阀杆 STEM	SS316	SS304
5	阀座 SEAL	RTFE	RTFE
6	线条 BODY SEAL	PTFE	PTFE
7	杆密封 THRUST WASHER	PTFE	PTFE
8	O型圈 STEM O-RING	VITON	VITON
9	中头垫 STEM PACKING	PTFE	PTFE
10	填料压套 GLAND	SS304	SS304
11	碟簧 BELLEVILLE WASHER	SS304	SS304
12	填料压套 GLAND	SS304	SS304
13	定位片 STOP WASHER	SS304	SS304
14	金属垫 WASHER	SS304	SS304
15	手柄 HANDLE	SS304	SS304
16	螺帽 HANDLE NUT	SS304	SS304
17	胶套 HANDLE COVER	PLASTIC	PLASTIC
18	螺栓 BOLT	SS304	SS304
19	螺母 NUT	SS304	SS304
20	螺母 NUT	SS304	SS304
21	弹垫 STUD	SS304	SS304
22	螺栓 BOLT	SS304	SS304

外形尺寸 OUTER SIZE

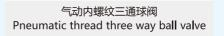
Unit:mm

SIZE	L2(M3)	D1	Т	BW	Н	Е	H1	С
1/4"	55	14.1	10	26.5	63	99	8	9
3/8"	60	17.6	10	26.5	63	99	8	9
1/2"	75	21.8	10	26.5	70	102	8.5	9
3/4"	80	27.5	13	33	80	116	9	9
1"	90	34.7	13	39.7	90	145	11	11
1-1/4"	110	43	13	49	95	156	11	11
1-1/2"	120	49	13	54	105	172	14	14
2"	140	61.5	16	66.7	112	174	14	14
2-1/2"	185	77	16	84.5	174	213	16	17
3"	205	90	16	97	185	255	16	17
4"	240	115.2	19	127.5	205	255	16.5	19

WENZHOU TOPNOTCH MACHINE CO.,LTD. www.tanamachine.com









气动内螺纹三片式球阀 Pneumatic thread 3PC ball valve



气动内螺纹二片式球阀 Pneumatic thread 2PC ba**ll** valve



气动卫生级快装蝶阀 Pneumatic sanitation butterfly valve



气动快装三片式球阀 Pneumatic 3PC ba**ll** valve



气动国标法兰球阀 Pneumatic GB flange ba**ll** valve



电动国标法兰球阀 Electric GB flange ball valve



气动国标法兰球阀 Pneumatic GB flange ball valve



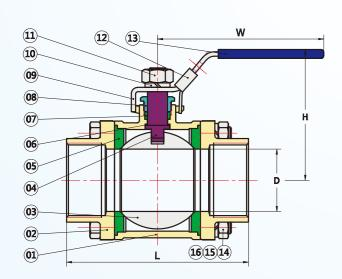
电动国标法兰球阀 Electric GB flange ball valve

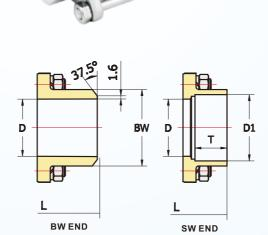
www.tanamachine.com 26



TANA

- 防爆阀杆/全通径BLOW-OUT PROOF STEM/FULL PORT
- 适用温度范围TEMPERATURE RANGE:-20 to 280℃
- 使用压力PRESSURE:PN63/1000WOG
- 适用介质APPLICABLE MEDIA:水WATER、气GAS、油OIL
- 设计制造DESIGN:GB/T-12224/ANSI B16.34
- •螺纹标准THREAD:BSPT/BSP/NPT/DIN/JIS/RC/G
- 检查与测试TEST:GB/T-13927/API598
- 气压测试AIR TEST:0.8MPA





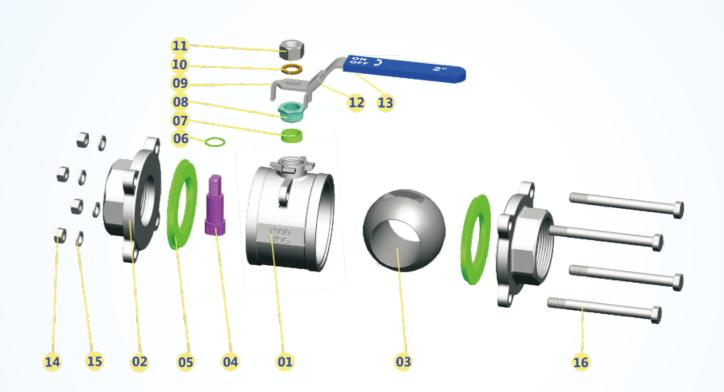
3PC BALL VALVE THRED END&BUTT WELD END

三片式内螺纹球阀

Unit:mm

外形尺寸 OUTER SIZE

L Т Н L2(M3) D1 BW Ε SIZE 1/4" 65 55 14.1 10 26.5 56.5 99 3/8" 65 60 17.6 10 26.5 56.5 99 1/2" 73 63 75 21.8 10 26.5 58 102 60 3/4" 83 72 80 27.5 13 33 116 1" 88 82 90 34.7 13 39.7 74 145 95 43 13 49 75 156 1-1/4" 98 110 54 93 115 104 120 49 13 172 1-1/2" 2" 16 66.7 106 174 140 122 140 61.5 16 84.5 119 213 2-1/2" 180 160 185 77 3" 205 180 205 90 16 97 133 255 4" 19 127.5 170 255 255 215 240 115.2



材质清单 MATERIALS LIST

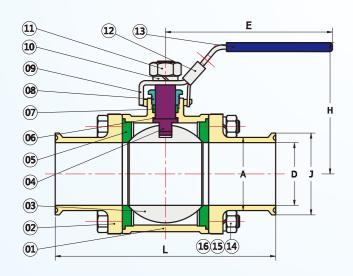
NO.	零件名称 PART NAME		材质 MATERIALS LIST	
1	阀体 BODY	CF8M	CF8	WCB
2	阀盖 END CAP	CF8M	CF8	WCB
3	球 BALL	SS316	SS304	SS304
4	阀杆 STEM	SS316	SS304	SS304
5	阀座 SEAL	RTFE	RTFE	RTFE
6	杆密封 THRUST WASHER	PTFE	PTFE	PTFE
7	中头垫 STEM PACKING	PTFE	PTFE	PTFE
8	填料压套 GLAND	SS304	SS304	SS304
9	手柄 HANDLE	SS304	SS304	SS304
10	弹垫 STOD	SS304	SS304	SS304
11	螺帽 HANDLE NUT	SS304	SS304	SS304
12	锁片 LOCKING PAD	SS304	SS304	SS304
13	胶套 HANDLE COVER	PLASTIC	PLASTIC	PLASTIC
14	螺母 NUT	SS304	SS304	SS304
15	弹垫 STUD	A193 Gr.B8	A193 GR.B8	A193 Gr.B8
16	螺栓 BOLT	A194.Gr.8	A194.GR.8	A194.Gr.8

WENZHOU TOPNOTCH MACHINE CO.,LTD. 27 28 www.tanamachine.com

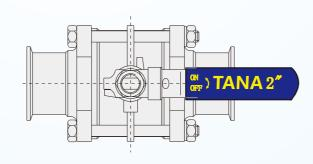




- 适用温度范围 TEMPERATURE RANGE: -20 to 280℃
- 使用压力 PRESSURE: PN63/1000WOG
- 适用介质 APPLICABLE MEDIA: 水WATER、气GAS、油OIL
- •设计制造 DESIGN: GB/T-12224/ANSI B16.34
- 螺纹标准 THREAD: BSPT/BSP/NPT/DIN/JIS/RC/G
- 检查与测试 TEST: GB/T-13927/API598
- 气压测试 AIR TEST: 0.8MPA







Unit:mm

材质清单 MATERIALS LIST

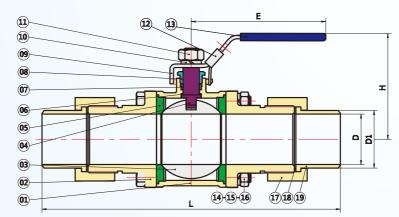
NO.	零件名称 PART NAME	材质 MATE	RIALS LIST
1	阀体 BODY	CF8M	CF8
2	阀盖 END CAP	CF8M	CF8
3	球 BALL	SS316	SS304
4	阀杆 STEM	SS316	SS304
5	阀座 SEAL	RTFE	RTFE
6	杆密封 THRUST WASHER	PTFE	PTFE
7	中头垫 STEM PACKING	PTFE	PTFE
8	填料压套 GLAND	SS304	SS304
9	手柄 HANDLE	SS304	SS304
10	弹垫 STOD	SS304	SS304
11	螺帽 HANDLE NUT	SS304	SS304
12	锁片 LOCKING PAD	SS304	SS304
13	胶套 HANDLE COVER	PLASTIC	PLASTIC
14	螺母 NUT	SS304	SS304
15	弹垫 STUD	A193 Gr.B8	A193 Gr.B8
16	螺栓 BOLT	A194.Gr.8	A194.Gr.8

外形尺寸 OUTER SIZE

	SIZE	L	Α	D	t	J	М	Н	Е
	1/2"	85.9	12.70	9.40	1.65	25.4	16.7	58.0	122.9
	3/4"	97.5	19.05	15.75	1.65	25.4	27.5	61.0	122.9
	1"	108.2	25.50	22.20	1.65	50.4	28.6	68.0	144.9
	11/2"	135.8	38.20	34.90	1.65	50.4	31.4	84.5	188.9
	2"	154.7	50.80	47.50	1.65	63.9	34.0	93.2	188.9
	21/2"	168.5	63.60	60.30	1.65	77.5	28.0	131.8	255.3
_	3"	196.2	76.30	73.00	1.65	90.9	31.6	140.0	260.8
	4"	232.5	101.60	94.40	2.10	118.9	34.0	173.6	322.2

- 防爆中轴/全流BLOW-OUT PROOF STEM/FULL PORT
- 适用温度范围TEMPERATURE RANGE:-20 to 150℃
- 使用压力PRESSURE:PN63/1000WOG
- 设计制造DESIGN:GB/T-12237/ANSI B16.34
- 尺寸参照FLANGE DIMENSIONS:GB/ T-9113.1 /ASME B16.5 CLASS 150
- 长度FACE TO FACE:GB/T-12221/ASMW B16.1
- 螺纹标准THREAD:BSPT/BSP/NPT/DIN/JIS/RC/G
- 检查与测试TEST:GB/T-13927/API598





材质清单 MATERIALS LIST

NO.	零件名称 PART NAME	材质 MATERI	ALS LIST
1	阀体 BODY	CF8M	CF8
2	阀盖 END CAP	CF8M	CF8
3	球 BALL	SS316	SS304
4	阀杆 STEM	SS316	SS304
5	阀座 SEAL	RTFE	RTFE
6	杆密封 THRUST WASHER	PTFE	PTFE
7	中头垫 STEM PACKING	PTFE	PTFE
8	填料压套 GLAND	SS304	SS304
9	手柄 HANDLE	SS304	SS304
10	弹垫 STOP	SS304	SS304
11	螺帽 HANDLE NUT	SS304	SS304
12	锁片 LOCKING PAD	SS304	SS304
13	胶套 HANDLE COVER	PLASTIC	PLASTIC
14	接管螺母 CAP NUT	SS304	SS304
15	接管 CAP	SS304	SS304
16	接管垫片 CAP SEAL	PTFE	PTFE
17	螺母 NUT	SS304	SS304
18	弹垫 STUD	A193 Gr.B8	A193 Gr.B8
19	螺栓 BOLT	A194.Gr.8	A194.Gr.8

外形尺寸 OUTER SIZE

Unit:mm

17127 < 3					Officiality
SIZE	L	D	D1	Н	E
1/4"	140	11.5	14	57	95
3/8"	160	12.5	18	57	95
1/2"	180	15	22	68	110
3/4"	200	20	28	70	125
1"	218	25	34	80	125
1-1/4"	235	32	42	85	135
1-1/2"	260	38	46	95	155
2"	300	50	60	105	155

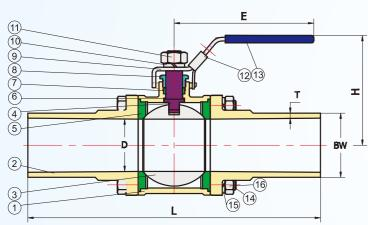
29 WENZHOU TOPNOTCH MACHINE CO.,LTD. www.tanamachine.com

TANA

- 防爆阀杆/全通径BLOW-OUT PROOF STEM/FULL PORT
- 适用温度范围TEMPERATURE RANGE:-20 to 280℃
- 使用压力PRESSURE:PN63/1000WOG
- 适用介质APPLICABLE MEDIA:水WATER、气GAS、油OIL
- 设计制造DESIGN:GB/T-12224/ANSI B16.34
- 螺纹标准THREAD:BSPT/BSP/NPT/DIN/JIS/RC/G
- 检查与测试TEST:GB/T-13927/API598

材质清单 MATERIALS LIST

• 气压测试AIR TEST:0.8MPA





三片式加长对焊球阀

3PC BALL VELE LONG BUTT WELD

外形尺寸 OUTER SIZE

SIZE

ι	Jr	nit

NO.	零件名称 PART NAME	材质 MATE	RIALS LIST
1	阀体 BODY	CF8M	CF8
2	阀盖 END CAP	CF8M	CF8
3	球 BALL	316	304
4	阀杆 STEM	316	304
5	球密封 SEAT	PTFE	PTFE
6	杆密封 THRUST WASHER	PTFE	PTFE
7	中头垫 STEM PACKING	PTFE	PTFE
8	填料压套 GLAND	304	304
9	手柄 HANDLE	SS	SS
10	弹垫 STOD	304	304
11	螺帽 HANDLE NUT	304	304
12	锁片 LOCKING PAD	SS	SS
13	胶套 HANDLE COVER	PLASTIC	PLASTIC
14	螺母 NUT	304	304
15	弹垫 STOD	304	304
16	螺帽 HANDLE NUT	304	304

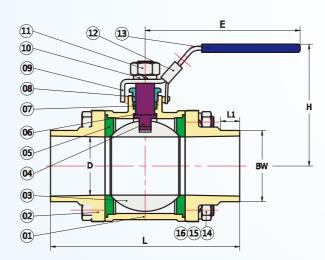
DN15 1/2" 10.2 135 122.9 58.0 12.70 1.24 DN20 3/4" 15.8 135 122.9 61.0 19.05 1.65 DN25 1" 22.1 152 144.9 68.0 25.40 1.65 DN32 1-1/4" 28.5 157 144.9 73.5 31.80 1.65 DN40 1-1/2" 34.8 190 188.9 84.5 38.10 1.65 2" 47.5 204 188.9 93.2 50.80 1.65 DN50 DN65 2-1/2" 60.2 254 255.3 131.8 63.50 1.65 3" 72.9 280 260.8 140.0 76.20 1.65 **DN80**

DN100 4" 97.4 306 322.2 173.6 101.6 1.65

BW L E H D T

• 防爆阀杆/全通径BLOW-OUT PROOF STEM/FULL PORT

- 适用温度范围TEMPERATURE RANGE:-20 to 280℃
- 使用压力PRESSURE:PN63/1000WOG
- 适用介质APPLICABLE MEDIA:水WATER、气GAS、油OIL
- 设计制造DESIGN: GB/T-12224/ANSI B16.34
- 螺纹标准THREAD: BSPT/BSP/NPT/DIN/JIS/RC/G
- 检查与测试TEST: GB/T-13927/API598
- 气压测试AIR TEST: 0.8MPA





材质清单 MATERIALS LIST

NO.	零件名称 PART NAME	材质 MATE	RIALS LIST
1	阀体 BODY	CF8M	CF8
2	阀盖 END CAP	CF8M	CF8
3	球 BALL	316	304
4	阀杆 STEM	316	304
5	球密封 SEAT	PTFE	PTFE
6	杆密封 THRUST WASHER	PTFE	PTFE
7	中头垫 STEM PACKING	PTFE	PTFE
8	填料压套 GLAND	304	304
9	手柄 HANDLE	SS	SS
10	弹垫 STOD	304	304
11	螺帽 HANDLE NUT	304	304
12	锁片 LOCKING PAD	SS	SS
13	胶套 HANDLE COVER	PLASTIC	PLASTIC
14	螺母 NUT	304	304
15	弹垫 STOD	304	304
16	螺帽 HANDLE NUT	304	304

外形尺寸 OUTER SIZE

Unit:mm

SI	ZE	L	L1	E	Н	D	BW
DN15	1/2"	82.5	20.0	122.9	58.0	10.2	12.7
DN20	3/4"	87.5	20.0	122.9	61.0	15.8	19.1
DN25	1"	96.0	20.0	144.9	68.0	22.1	25.4
DN40	1-1/2"	118.0	20.0	188.9	84.5	34.8	38.2
DN50	2"	131.7	20.0	188.9	93.2	47.5	50.8
DN65	2-1/2"	158.5	20.0	255.3	131.8	60.2	63.4
DN80	3"	178.8	20.0	260.8	140.0	72.9	76.2
DN100	4"	210.5	20.0	322.2	173.6	97.4	101.6

WENZHOU TOPNOTCH MACHINE CO.,LTD. 31 32 www.tanamachine.com

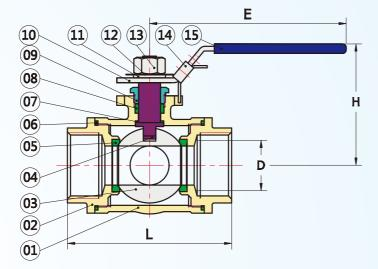


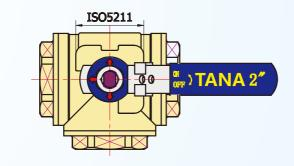


- 适用温度范围TEMPERATURE RANGE:-20 to 280℃
- 使用压力PRESSURE:PN63/1000WOG

- 适用介质APPLICABLE MEDIA:水WATER、气GAS、油OIL
- 设计制造DESIGN:GB/T-12224/ANSI B16.34
- 螺纹标准THREAD:BSPT/BSP/NPT/DIN/JIS/RC/G
- 检查与测试TEST:GB/T-13927/API598







Unit:mm



NO.	零件名称 PART NAME	材质 MATE	RIALS LIST
1	阀体 BODY	CF8M	CF8
2	阀盖 END CAP	CF8M	CF8
3	球 BALL	SS316	SS304
4	阀杆 STEM	SS316	SS304
5	阀座 SEAL	RTFE	RTFE
6	线条 BODY SEAL	PTFE	PTFE
7	杆密封 THRUST WASHER	PTFE	PTFE
8	中头垫 STEM PACKING	PTFE	PTFE
9	填料压套 GLAND	SS304	SS304
10	手柄 HANDLE	SS304	SS304
11	弹垫 STOD	SS304	SS304
12	方向指示片 INDICATOR	ALUMINUM	ALUMINUM
13	螺帽 HANDLE NUT	SS304	SS304
14	锁片 LOCKING PAD	SS304	SS304
15	胶套 HANDLE COVER	PLASTIC	PLASTIC

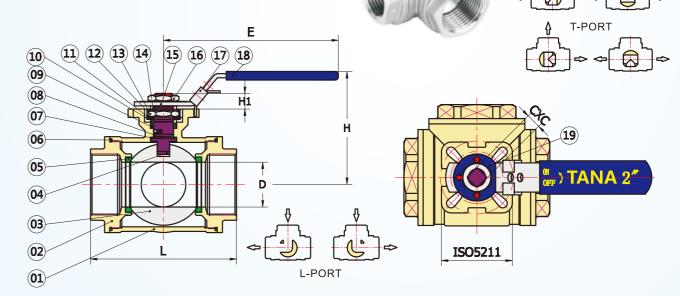
T-PORT

外形尺寸 OUTER SIZE

SIZE	D	L	Н	E
1/2"	12.5	68	69	115
3/4"	15	78	72	115
1"	20	90	77	135
1-1/4"	25	105	86	150
1-1/2"	32	120	95	182
2"	38	140	122	215

• 防爆阀杆/全通径BLOW-OUT PROOF STEM/FULL PORT

- 适用温度范围TEMPERATURE RANGE:-20 to 280℃
- 使用压力PRESSURE:PN63/1000WOG
- 适用介质APPLICABLE MEDIA:水WATER、气GAS、油OIL
- 设计制造DESIGN:GB/T-12224/ANSI B16.34
- 螺纹标准THREAD:BSPT/BSP/NPT/DIN/JIS/RC/G
- 检查与测试TEST:GB/T-13927/API598
- 气压测试AIR TEST:0.8MPA



材质清单 MATERIALS LIST

NO.	零件名称 PART NAME	材质 MATERIA	LS LIST
1	阀体 BODY	CF8M	CF8
2	阀盖 END CAP	CF8M	CF8
3	球 BALL	SS316	SS304
4	阀杆 STEM	SS316	SS304
5	阀座 SEAL	RTFE	RTFE
6	线条 BODY SEAL	PTFE	PTFE
7	杆密封 THRUST WASHER	PTFE	PTFE
8	O型圈 STEM O-RING	VITON	VITON
9	中头垫 STEM PACKING	PTFE	PTFE
10	填料压套 GLAND	SS304	SS304
11	碟簧 BELLEVILLE WASHER	SS304	SS304
12	下螺帽 STOP NUT	SS304	SS304
13	防松盖 STOP WASHER	SS304	SS304
14	垫片压簧 FILLING DAMPING RING	SS304	SS304
15	手柄 HANDLE	SS304	SS304
16	胶套 HANDLE COVER	PLASTIC	PLASTIC
17	螺帽 HANDLE NUT	SS304	SS304
18	锁片 LOCKING PAD	SS304	SS304
19	方向指示片 INDICATOR	ALUMINUM	ALUMINUM

外形尺寸 OUTER SIZE

1.1	:4.		
Un	IT:	m	ım

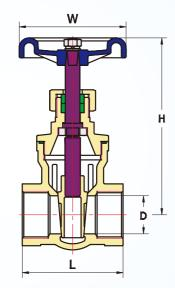
SIZE	L	Н	Е	Н1	С
1/4"	68	71	120	9	9
3/8"	68	71	120	9	9
1/2"	68	71	120	9	9
3/4"	88	74	120	9	9
1"	90	90	135	11	11
1-1/4"	105	95	187	11	11
1-1/2"	120	99	187	14	14
2"	140	108	187	14	14
2-1/2	185	140	220	18	17
3"	205	150	250	18	17

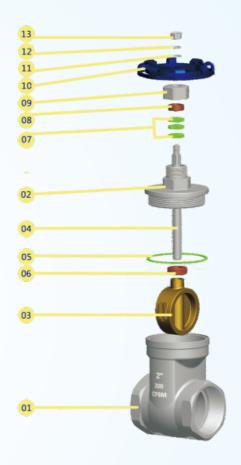
WENZHOU TOPNOTCH MACHINE CO.,LTD. 33 34 www.tanamachine.com



- 防爆中轴/全流BLOW-OUT PROOF STEM/FULL PORT
- 适用温度范围TEMPERATURE RANGE:-20 to 150℃
- 使用压力PRESSURE:PN63/1000WOG
- 设计制造DESIGN:GB/T-12237/ANSI B16.34
- 尺寸参照FLANGE DIMENSIONS:GB/ T-9113.1 /ASME B16.5 CLASS 150
- 长度FACE TO FACE:GB/T-12221/ASMW B16.1
- •螺纹标准THREAD:BSPT/BSP/NPT/DIN/JIS/RC/G
- 检查与测试TEST:GB/T-13927/API598







材质清单 MATERIALS LIST

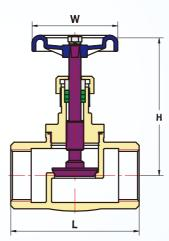
NO.	零件名称 PART NAME	材质 MATERIALS LIST
1	阀体 BODY	不锈钢 CF8M CF8
2	阀盖 END CAP	不锈钢 CF8M CF8
3	闸板 WEDGE DISC	不锈钢 CF8M CF8
4	阀杆 STEM	不锈钢 SS316 304
5	线条 BODY SEAL	聚四氟乙烯 PTFE
6	止推垫片 THRUST WASHER	聚四氟乙烯 PTFE
7	填料 PACKING	不锈钢 SS304
8	填料压套 GLAND	不锈钢 SS316 304
9	填料压盖螺母 PACKING GLAND NUT	不锈钢 SS316 304
10	手轮 HANDWHEEL	
11	金属垫片 WASHER	不锈钢 SS304
12	弹垫 STUD	不锈钢 SS304
13	螺帽 NUT	不锈钢 SS304

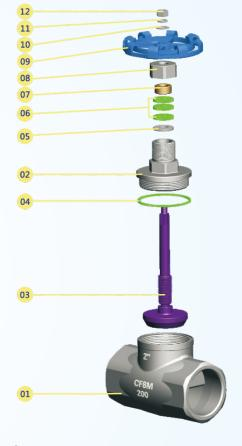
外形尺寸 OUTER SIZE

SIZE	L	D	Н	W
1/2"	56	14	96	70
3/4"	62	20	102	70
1"	65	24	114	70
1-1/4"	78	30	132	70
1-1/2"	88	37.6	146	97
2"	98	47	170	97
2-1/2"	120	63	210	126
3"	130	76	237	126
4"	165	95	304	150

- 防爆中轴/全流BLOW-OUT PROOF STEM/FULL PORT
- 适用温度范围TEMPERATURE RANGE:-20 to 150℃
- 使用压力PRESSURE:PN63/1000WOG
- 设计制造DESIGN:GB/T-12237/ANSI B16.34
- 尺寸参照FLANGE DIMENSIONS:GB/ T-9113.1 /ASME B16.5 CLASS 150
- 长度FACE TO FACE:GB/T-12221/ASMW B16.1
- 螺纹标准THREAD:BSPT/BSP/NPT/DIN/JIS/RC/G
- 检查与测试TEST:GB/T-13927/API598







材质清单 MATERIALS LIST

NO.	零件名称 PART NAME	材质 MATERIALS LIST
1	阀体 BODY	不锈钢 CF8M CF8
2	闸瓣阀杆 GATE DISC STEM	不锈钢 CF8M CF8
3	阀盖 END CAP	不锈钢 CF8M CF8
4	线条 BODY SEAL	聚四氟乙烯 PTFE
5	金属垫片 WASHER	不锈钢 SS316 304
6	填料 PACKING	聚四氟乙烯 PTFE
7	填料压套 GLAND	不锈钢 SS316 304
8	填料压盖螺母 PACKING GLAND NUT	不锈钢 SS316 304
9	手轮 HANDWHEEL	
10	金属垫片 WASHER	不锈钢 SS316 304
11	弹垫 STUD	不锈钢 SS316 304
12	螺帽 NUT	不锈钢 SS316 304

外形尺寸 OUTER SIZE

Land Steering

SIZE	L	W	Н
1/4"	65	72	87
3/8"	65	72	87
1/2"	65	72	87
3/4"	80	72	90
1"	90	72	110
1-1/4"	105	98	119
1-1/2"	120	98	136
2"	140	98	148

WENZHOU TOPNOTCH MACHINE CO.,LTD.

www.tanamachine.com

Unit:mm

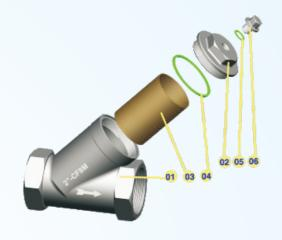


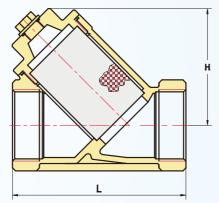


- 适用温度范围TEMPERATURE RANGE:-20 to 150℃
- 使用压力PRESSURE:PN63/1000WOG

- 设计制造DESIGN:GB/T-12237/ANSI B16.34
- 尺寸参照FLANGE DIMENSIONS:GB/ T-9113.1 /ASME B16.5 CLASS 150
- 长度FACE TO FACE:GB/T-12221/ASMW B16.1
- •螺纹标准THREAD:BSPT/BSP/NPT/DIN/JIS/RC/G
- 检查与测试TEST:GB/T-13927/API598







材质清单 MATERIALS LIST

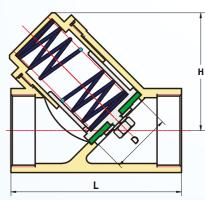
材质 MATERIALS LIST
不锈钢 CF8M/CF8
不锈钢 CF8M/CF8
不锈钢 CF8M/CF8
聚四氟乙烯 PTFE
聚四氟乙烯 PTFE
不锈钢 SS316/304

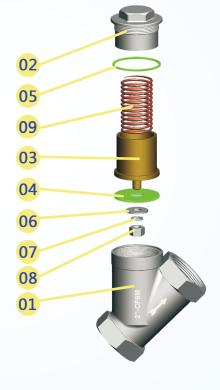
外形尺寸 OUTER SIZE

SIZE	L	Н
3/8"	65	38
1/2"	65	38
3/4"	78	48
1"	90	57
1-1/4"	106	62
1-1/2"	120	67
2"	140	79
2-1/2"	178	105
3"	215	131
4"	264	159

- 防爆中轴/全流BLOW-OUT PROOF STEM/FULL PORT
- 适用温度范围TEMPERATURE RANGE:-20 to 150℃
- 使用压力PRESSURE:PN63/1000WOG
- 设计制造DESIGN:GB/T-12237/ANSI B16.34
- 尺寸参照FLANGE DIMENSIONS:GB/ T-9113.1 /ASME B16.5 CLASS 150
- 长度FACE TO FACE:GB/T-12221/ASMW B16.1
- 螺纹标准THREAD:BSPT/BSP/NPT/DIN/JIS/RC/G
- 检查与测试TEST:GB/T-13927/API598







材质清单 MATERIALS LIST

NO.	零件名称 PART NAME	材质 MATERIALS LIST
1	阀体 BODY	不锈钢 CF8M CF8
2	阀盖 END CAP	不锈钢 CF8M CF8
3	阀瓣 DISC	不锈钢 CF8M CF8
4	阀座 SEAL	氟橡胶
5	线条 BODY SEAL	聚四氟乙烯 PTFE
6	金属垫片 WASHER	不锈钢 SS316 304
7	弹垫 STUD	不锈钢 SS316 304
8	螺母 NUT	不锈钢 SS316 304
9	弹簧 SPRING	不锈钢 SS316 304

マスチ	ALITED	CITE
וייאאיו	UUIEK	SIZE

Unit:mm

38

			Officiality
SIZE	D	Н	L
1/4"	13	45.2	65
3/8"	13	45.2	65
1/2"	16	45.2	65
3/4"	20	55.7	78
1"	25.5	68.3	90
1-1/4"	33	72.5	106
1-1/2"	40	78.6	120
2"	5B0	92	140
2-1/2"	64	125	178
3"	76	156	215
4"	100	195	264

WENZHOU TOPNOTCH MACHINE CO.,LTD. www.tanamachine.com

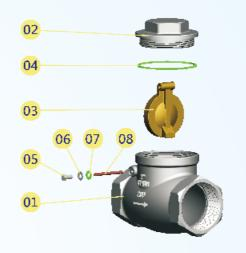
Unit:mm



- 防爆中轴/全流BLOW-OUT PROOF STEM/FULL PORT
- 适用温度范围TEMPERATURE RANGE:-20 to 150℃
- 使用压力PRESSURE:PN63/1000WOG
- 设计制造DESIGN:GB/T-12237/ANSI B16.34
- 尺寸参照FLANGE DIMENSIONS:GB/ T-9113.1 /ASME B16.5 CLASS 150
- 长度FACE TO FACE:GB/T-12221/ASMW B16.1
- ・螺纹标准THREAD:BSPT/BSP/NPT/DIN/JIS/RC/G
- 检查与测试TEST:GB/T-13927/API598

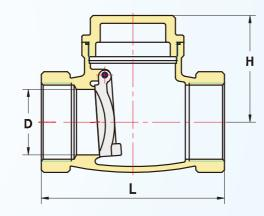
材质清单 MATERIALS LIST





内螺纹旋启式止回阀

SWING CHECK VALVE THREAD END



外形尺寸 OUTER SIZE

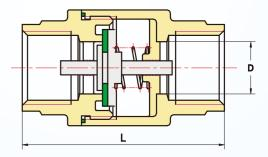
Unit:mm

NO.	零件名称 PART NAME	材质 MATERIALS LIST	SIZE	D	Н	L
	河仕 PODY	7/F/G CEOM CEO	1/4"	10	36.5	56
1	阀体 BODY	不锈钢 CF8M CF8	3/8"	12	36.5	56
2	闸瓣 GATE DISC	不锈钢 CF8M CF8	1/2"	15	40	65
3	阀盖 END CAP	不锈钢 CF8M CF8	3/4"	20	49.5	80
4	 线条 BODY SEAL	聚四氟乙烯 PTFE	1"	23	57	90
	线录 BODT SEAL		1-1/4"	30	61.5	105
5	螺栓 BOLT	不锈钢 SS316 304	1-1/2"	38	71	120
6	四氟垫片 PTFE GASKET	聚四氟乙烯 PTFE	2"	47	77	140
		- 大夫物 5521C 204	2-1/2"	63	101	165
7	金属垫片 WASHER	不锈钢 SS316 304 	3"	76	121.5	190
8	销 PIN	不锈钢 SS316 304	4"	95	134.5	240

- 防爆中轴/全流BLOW-OUT PROOF STEM/FULL PORT
- 适用温度范围TEMPERATURE RANGE:-20 to 150℃
- 使用压力PRESSURE:PN63/1000WOG
- 设计制造DESIGN:GB/T-12237/ANSI B16.34
- 尺寸参照FLANGE DIMENSIONS:GB/ T-9113.1 /ASME B16.5 CLASS 150
- 长度FACE TO FACE:GB/T-12221/ASMW B16.1
- 螺纹标准THREAD:BSPT/BSP/NPT/DIN/JIS/RC/G
- 检查与测试TEST:GB/T-13927/API598







材质清单 MATERIALS LIST

NO.	零件名称 PART NAME	材质 MATERIALS LIST
1	阀体 BODY	不锈钢 CF8M CF8
2	阀盖 END CAP	不锈钢 CF8M CF8
3	阀瓣 DISC	不锈钢 CF8M CF8
4	阀座 SEAL	氟橡胶
5	线条 BODY SEAL	聚四氟乙烯 PTFE
6	弹簧 SPRING	不锈钢 SS316 304

外形尺寸 OUTER SIZE

11.	-:4		
UI	111	:m	ı

SIZE	D	L
1/2"	15	58
3/4"	20	70
1"	25	82
1-1/4"	32	88
1-1/2"	38	102
2"	50	115
2-1/2"	65	125
3"	80	155
4"	100	195

WENZHOU TOPNOTCH MACHINE CO.,LTD. 39 40 www.tanamachine.com

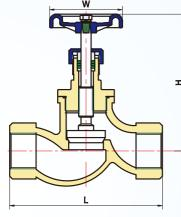


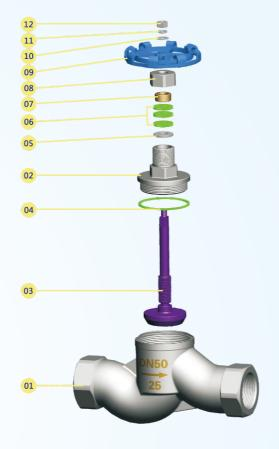


- 防爆中轴/全流BLOW-OUT PROOF STEM/FULL PORT
- 适用温度范围TEMPERATURE RANGE:-20 to 150℃
- 使用压力PRESSURE:PN63/1000WOG
- 设计制造DESIGN:GB/T-12237/ANSI B16.34
- 尺寸参照FLANGE DIMENSIONS:GB/ T-9113.1 /ASME B16.5 CLASS 150
- 长度FACE TO FACE:GB/T-12221/ASMW B16.1
- •螺纹标准THREAD:BSPT/BSP/NPT/DIN/JIS/RC/G
- 检查与测试TEST:GB/T-13927/API598



材质清单 MATERIALS LIST



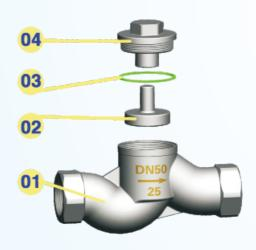


外形尺寸 OUTER SIZE

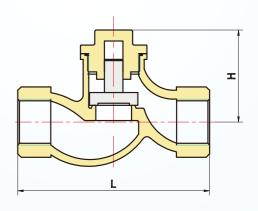
	١.	- : 4
ι	J١	nit

NO.	零件名称 PART NAME	材质 MATERIALS LIST		SIZE	L	W	Н
1	阀体 BODY	不锈钢 CF8M CF8					
2	闸瓣阀杆 GATE VALVE STEM	不锈钢 CF8M CF8		1/2"	90	72	109
3	阀盖 END CAP	不锈钢 CF8M CF8	-	2 / 4 !!			
4	线条 BODY SEAL	聚四氟乙烯 PTFE		3/4"	100	72	109
5	金属垫片 WASHER	不锈钢 SS316 304		1"	120	72	132
6	填料 PACKING	聚四氟乙烯 PTFE	-				
7	填料压套 GLAND	不锈钢 SS316 304		1-1/4"	140	98	156
8	填料压盖螺母 PACKING GLAND NUT	不锈钢 SS316 304		1-1/2"	170	98	167
9	手轮 HANDWHEEL		-		170		107
10	金属垫片 WASHER	不锈钢 SS316 304		2"	200	126	182
11	弹垫 STUD	不锈钢 SS316 304	-				
12	螺帽 NUT	不锈钢 SS316 304		2-1/2"	260	126	200

- 防爆中轴/全流BLOW-OUT PROOF STEM/FULL PORT
- 适用温度范围TEMPERATURE RANGE:-20 to 150℃
- 使用压力PRESSURE:PN63/1000WOG
- 设计制造DESIGN:GB/T-12237/ANSI B16.34
- 尺寸参照FLANGE DIMENSIONS:GB/ T-9113.1 /ASME B16.5 CLASS 150
- 长度FACE TO FACE:GB/T-12221/ASMW B16.1
- 螺纹标准THREAD:BSPT/BSP/NPT/DIN/JIS/RC/G
- 检查与测试TEST:GB/T-13927/API598







材质清单 MATERIALS LIST

Unit:mm

NO.	零件名称 PART NAME	材质 MATERIALS LIST	SIZE	L	Н
			1/2"	90	46
1	阀体 BODY	不锈钢 CF8M CF8	3/4"	100	50
2	阀瓣 DISC	不锈钢 CF8M CF8	1"	120	57
			1-1/4"	140	61
3	阀盖 END CAP	不锈钢 CF8M CF8	1-1/2"	170	77
4		聚四氟乙烯 PTFE	2"	200	82
	线条 BODY SEAL		2-1/2"	260	95

外形尺寸 OUTER SIZE

WENZHOU TOPNOTCH MACHINE CO.,LTD. 41 42 www.tanamachine.com







TYPE:A 产品材质(Material): 304、316等材质 规格(Size): 1/2"~6"



TYPE:C 产品材质(Material): 304、316等材质 规格(Size): 1/2"~6"



TYPE:E 产品材质(Material): 304、316等材质 规格(Size): 1/2"~6"



TYPE:DC 产品材质(Materia): 304、316等材质 规格(Size): 1/2"~6"



快速接头系列

QUICK CONNECTOR SERIES

TYPE:B 产品材质(Material): 304、316等材质 规格(Size): 1/2"~6"



TYPE:D 产品材质(Material): 304、316等材质 规格(Size): 1/2"~6"



TYPE:F 产品材质(Material): 304、316等材质 规格(Size): 1/2"~6"



TYPE:DP 产品材质(Material): 304、316等材质 规格(Size): 1/2"~6"



90°螺纹弯头 90° Threaded Elbow



90°异径弯头 90° ECC-Elbow



45°螺纹弯头 45° Threaded Elbow



内螺纹四通 Threaded cross



内外丝大小头 Joint with no equirota**l**



活接 Union conical joint



堵头 Square plugl



补芯 Hex bushing



六角外丝 Hex nipp**l**e



外接头 Socket (Coup**l**ing) banded



抛光管子单头丝 Polish single head thread



六角皮接 Hex hose nipple



内外牙弯头 Street e**l**bow M/F



内丝 Socket (Coup**l**ing) banded



异径外接头 Reducing joint

www.tanamachine.com



管帽 Cap





45°焊接弯头 45° welded elbow



90°焊接弯头 90° welded elbow



45°卡箍弯头 45° clamp elbow



90°卡箍弯头 90° clamp elbow



焊接三通 Welded tee



快装三通 Clamp tee



焊接四通 Welded cross



"U"型三通 U type tee



180°快装弯头 180° clamp elbow



"Y"型焊接三通 Y type we**l**ded tee



"Y"型快装三通 Y type clamp tee



大小头 We**l**ded reducer



卡箍 Clamp



高压卡箍 High-pressure Clamp



卡箍式卡盘 Clamp ferrule



盲板 B**l**ank



焊接蝶阀 Butterfly valve weled end



快装式蝶阀 Butterfly valve clamp end



快装蝶阀 Butterfly valve clamp end



螺纹蝶阀 Butterfly valve thread and



三片式焊接蝶阀 3PC butterfly valve weld end



卡箍式球阀 Ball valve clamp end



快装三通球阀 3-way ba**ll** valve clamp end



卡箍式无滞留球阀 Non-retention ball valve clamp end



焊接止回阀 Check valve welded end



快装止回阀 Check valve clamp end



活接止回阀 Check valve clamp end



三片法兰式止回阀 3PC check valve flange end



不锈钢气动角座阀 Pneumatic angle seat valve



气动内螺纹角座阀 Pneumatic angle seat valve



快装隔膜阀 Diaphragm valve clamp end



取样阀 Sampling va**l**ve